
EMTEK_®



MULTI POINT LOCK TRIM PRICE BOOK

Prices Effective January 31, 2025



THE STORY OF A LIFE WELL CRAFTED™

We believe distinctive stories are what make life exceptional.

At House of Rohl®, A portfolio of luxury décor brands, we pursue the discovery of time-honored craft that opens the door to stories unlike any other.

Stories of place and provenance. Stories of dedication and passion. Stories of artistry and heritage.

Through our collection of brands, you will find storied details that bring endless curated design possibilities.

And the closer you look, the more you will see the details of your own story.

The Story of a Life Well Crafted.

Riobel

PERRIN & ROWE®



victoria () albert ROHL

Schaub

EMTEK.

HOUSE OF ROHL

PRESENTS

EMTEK.

DISTINCTIVE AND TIMELESS DESIGNS, CUSTOMIZED IN LOS ANGELES

For over 40 years, Emtek has helped design lovers transform houses into homes with award-winning, customizable door and cabinet hardware. By offering unique designs that are attainable, we elevate the ordinary to the extraordinary.

Cover design features: Hermes Levers with Brass Modern Plates in Oil Rubbed Bronze, Configuration 5

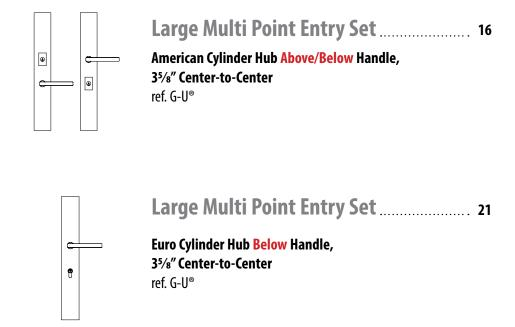
EMTEK MULTI POINT LOCK TRIM FOR SWINGING DOORS

CHOOSE TRIM SETS FROM DOOR & LOCK CONFIGURATIONS, AVAILABLE IN BOTH KEYED AND NON-KEYED FUNCTIONS

Door Manufacturers listed under each configuration are for reference only and are subject to change. Some retrofitting may be necessary. Please carefully measure and identify your hardware using the diagrams and steps listed below.

>> To determine your Multi Point Lock configuration:

- 1) Identify the manufacturer of your door and multi-point lock
- 2) Measure the center-to-center hole spacing between the lever and the cylinder
- 3) Check the lever position: is it above or below the cylinder?
- 4) Identify the type of cylinder used in the door: Is it an American or Euro Profile Cylinder?



		PAGE
	Door Configuration #1	. 26
9	American Cylinder Hub Below Handle, 35/8" Center-to-Center ref. Atrium®, G-U®, KML by Andersen®, Andersen®,	
	Marvin Integrity®, Paddock Lockmaster™, Superior®	
	Door Configuration #2	. 32
®	American Cylinder Hub Above Handle, 35%" Center-to-Center	
	ref. BiltBest®, G-U®, Hurd® (Energy Saver), Andersen®	
	Door Configuration #3	. 38
	American Cylinder Hub Above Handle, 41/8" Center-to-Center ref. Andersen®	
	Door Configuration #4	. 44
	American Cylinder Hub Above Handle, 35/8" Center-to-Center	
	ref. Ashland®, G-U®, Caradco®, JELD-WEN®, Jeldwen® Custom Collection	
	(formerly Pozzi®), Marvin®, PGT®, Premium Collection (formerly Norco®), Weathershield®	
	Door Configuration #5	. 50
	Euro Profile Cylinder Below Handle, 35/8" Center-to-Center ref. Crestline®, Hoppe®, Hurd®, KFV®, Kolbe & Kolbe®, Lincoln®, Loewen®,	
	Paddock Lockmaster™, Peachtree®, Semco®, Sierra, Oknoplast®, Pacific®,	
	Signature®, Simpson®, Therma-Tru®, Vetter®, Willmar®, Windsor®, Weathershield®	
	Door Configuration #6	. 56
•	American Cylinder Hub Below Handle, 3 5 /8" Center-to-Center ref. Milgard®, Pella®	
®	Door Configuration #7	62
	American Cylinder Hub Above Handle, 6" Center-to-Center ref. Trillenium® (formerly W&F Manufacturing)	
@	Door Configuration #8	67
	American Cylinder Hub Above Handle, 5¼" Center-to-Center	•
	ref. Neuma Doors®	
	Product Index	. 72
	Order Form	
	Lifetime Limited Warranty	

Door Manufacturers listed under each configuration are for reference only and are subject to change. Some retrofitting may be necessary. Please carefully measure and identify your hardware using the diagrams and steps listed on pages 3, 4 and 5.

G-U® is a registered trademark of G-U Hardware, Inc., Paddock™ is a registered trademark of Yale® UK. Pella® is a registered trademark of Pella Corporation. Sierra Pacific Windows® is a registered trademark of Sierra Pacific Industries. Superior® is a registered trademark of Superior Engineered Products Corporation. Willmar® is a registered trademark of JELD-WEN of Canada Ltd. Andersen® is a registered trademark of Andersen Corporation. Trillenium® is a registered trademark of Endura Products, Inc., Eagle® is a registered trademark of Eagle Window and Door, Inc., BiltBest® is a registered trademark of BiltBest Windows and Patio Doors. Ashland® is a registered trademark of Ashland Products, Inc., Caradco®, JELD-WEN, Norco®, and Pozzi® are registered trademarks of JELD-WEN Inc. Oregon, USA. Integrity® and Marvin® are registered trademarks of Marvin Windows and Doors. Milgard® is a registered trademark of Milgard Windows, Inc., Therma-Tru® is a registered trademark of Therma-Tru Doors®. HOPPE® is a registered trademark of HOPPE North America, Inc., Hurd® is a registered trademark of Hurd Millwork Company. Kolbe & Kolbe® is a registered trademark of Kolbe & Kolbe Millwork Company, Inc., Lincoln® is a registered trademark of Lincoln Wood Products, Inc., Loewen® is a registered trademark of Loewen Windows. PGT® is a registered trademark of PGT Industries. Peachtree® and Vetter® are registered trademarks of The Peachtree Companies, Inc., Semco® is a registered trademark of Semling-Menke Co. Inc., Weathershield® is a registered trademark of Weathershield Mfg. Inc., KML by Andersen® is a registered trademark of KML by Andersen. Atrium® is a registered trademark of Atrium. KFV® is a registered trademark of KFV. Simpson® is a registered trademark of Simpson. Signature® is a registered trademark of Signature. Crestline® is a registered trademark of Crestline. Windsor® is a registered trademark of Windsor. Neuma Doors® is a registered trademark of Nan Ya Plastics Corporation. Oknoplast® is a registered trademark of Oknoplast. With the exception of Paddock™, none of the aforementioned companies are affiliated with Emtek Products, Inc.

*Unlacquered Brass (US3NL) is a

custom, made-to-order finish. It is available with an upcharge, per item and requires an additional 2-3 day lead time. This living finish will gracefully age and evolve in appearance over time. Because of this characteristic, no finish warranty is offered on unlacquered brass products.



Polished Brass -Lifetime (US3)



Unlacquered Brass (US3NL)*



Satin Brass (US4)



French Antique (US7)



Oil Rubbed Bronze (US10B)



Polished Nickel -Lifetime (US14)



Satin Nickel (US15)



Pewter (US15A)



Flat Black (US19)



Polished Chroma (US26)

Bronze Patina is a living finish that will age gracefully, revealing the underlying bronze over time. Because of this characteristic, no finish warranty is offered on bronze patina products.



Flat Black Bronze Patina (FB)



Medium Bronze Patina (MB)



Tumbled White Bronze (TWB)

Stainless Steel carries a five-year finish warranty. All stainless steel will require some periodic cleaning to keep your hardware looking like new.



Brushed Stainless Steel (SS)

ORDERING AND RETURNS

Placing Orders

You have several options to place an order:

- Email: orders@emtek.comPhone: 800-356-2741
- Fax: 800-577-5771
- Online: https://customerconnect.fbin.com/SignIn

Hours of Operation

Monday - Friday: 5:00 AM - 5:00 PM Pacific Time.

Minimum Order Requirements

There are no minimum order quantity requirements.

Payment Terms

Net 30 Days on established credit.

Payment Options

We accept check, Visa, MasterCard, Discover, AMEX, and ACH.

Sales Tax

Sales tax charges apply unless a resale certificate is provided.

Prices

All prices listed are in US funds. Our prices are subject to change without prior notice.

Product Care

Clean products with a damp, non-abrasive cloth using mild dishwashing liquid and warm water. Wipe dry with a soft cloth; avoid harsh cleaners or waxes to preserve the finish and warranty. Prevent water or soap residue to maintain the protective coating.

Shipping Claims

All shipping claims must be submitted in writing within 30 days after the scheduled delivery for packages that have been lost or damaged. Please include the EMTEK order # and/or your PO#, package's tracking number along with photos for any damaged packages.

Returns

- For your convenience, returns within the United States do not require authorization. Returns can be processed directly from the Emtek Customer Portal https://customerconnect.fbin.com/SignIn or Emtek Dealer Site (https://www.emtek.com/dealer-sign-in/).
- All returns from outside of the United States will require preauthorization. Please contact Emtek Customer Service at 800-356-2741, option 4 or email your request to rga@emtek.com.
- EMTEK Customer Portal: Once you are logged into your account, locate the original order under the Shipped section and select Request CCF/RGA. A link to generate a UPS call tag can be found on the Emtek Dealer Site. Terms and conditions apply – see the website for details.
- EMTEK Dealer Site: After logging in, select Returns. Fill out the RGA form and follow the link to generate a UPS call tag. Terms and conditions apply – see the website for details.
- Returns will only be accepted for products shipped within 180 days of invoice date
- A completed RGA form must accompany all packages for returned goods.
- Returns are accepted from the EMTEK dealer who originally purchased the product that is being returned. Any refund or credit would only be made to the original dealer.
- All returned goods are subject to a minimum 25% restocking fee.
- Returns for reasons other than an EMTEK factory or processing error will be subject to our customary restocking fee with a return freight charge of \$20 per label/carton in the United States or \$35 per label/carton in Canada or Mexico. This charge will be deducted from the credit issued for each call tag.

SHIPPING AND FREIGHT

Shipping Costs

All orders are FOB shipping point. For shipments to a dealer-specified commercial address located in the US, Canada and Mexico, EMTEK ships freight prepaid. For shipments to dealers located outside of North America, freight will be prepaid by EMTEK and to the U.S. location of the dealer's freight forwarder. Orders may ship ground service or LTL at our discretion. Orders shipping to a residential address will automatically ship via ground service with a 10% surcharge.

Shipping Options

Shipments may be expedited for a fee. Unfortunately, a dealer's freight account cannot be used to pay for shipping charges.

Delivery Location	Type of Service	Surcharge %*
Commercial Address	Next Day	16%
Commercial Address	Second Day	6%
Residential Address	Next Day	25%
Residential Address	Second Day	20%
Residential Address	Three Day	15%
Residential Address	Ground (Default Service)	10%

^{*}Multiplied by invoice value

Order Lead Time

EMTEK assembles all products to order in our Southern California facility. Orders typically ship within two to three business days once an order is released to the factory.

DEALER INFORMATION PORTAL

Online Account Access and Ordering

We are pleased to offer you access to your EMTEK account information, place new orders, and initiate Product Returns (RGA) through the EMTEK Customer Portal. Through the customer portal, you can access information about your account at any time. You can:

- Check on the status of orders
- View both order and sales history
- View and print order acknowledgments, invoices, statements, and credits
- Track shipments
- Initiate Product Return/RGA
- Pay invoices via credit card

To register for the EMTEK Customer Portal, please complete our registration form at customerconnect.fbin.com/registration/. If your business already has an Administrative user, please coordinate with them for access. Should you have any questions, feel free to contact Customer Service.

NO CHARGE SAMPLE PROGRAM

Samples are gladly provided at no charge to authorized dealers under the following conditions:

- ½ Door Lock Dummy (max 2)
- ½ Pair of Hinges (max 2)
- Cabinet Knob or Pull (max 3)
- Door Accessory (max 1)

A shipping and handling fee of \$2.50 per sample will be applied to your order (\$2.50 for one sample, \$5.00 for two samples, \$7.50 for three samples, etc.)

Sample Order Exceptions

- · Samples must be different product codes.
- Samples do not include active door hardware sets, 8" or larger cabinet pulls, door pulls, appliance pulls, electronic locks, entry sets, bath hardware or door accessories over \$75 list price.

Placing a Sample Order

- Send orders to samples@emtek.com or place by fax, phone or mail.
- · Write "NO CHARGE SAMPLE" on the order.
- Standard shipment upgrade charges will apply for expedited freight requests.
- Orders for sample products must be placed separately and not combined with other products.
- EMTEK does not require samples to be returned.

No Restocking Fee Charged for Sample Orders with Exceptions

- Send orders to samples@emtek.com or place by fax, phone or mail.
- · Write "DEALER SAMPLE" on the order.
- Keep the samples you want and return the samples you don't.
- Contact Customer Service for Return Authorization in advance to ensure a restock fee is not applied to the return.
- Product must be returned in its original condition.
- Return freight charge of \$20 per label/carton in the United States or \$35 per label/carton in Canada or Mexico. This charge will be deducted from the credit issued for each call tag.
- No freight will be charged if the return is sent prepaid.

DISPLAY PROGRAM

EMTEK offers a variety of quality, well-crafted displays. We take great pride in the quality of our displays, which are hand-built in our Southern California facility by our talented craftsmen.

Log into the "Dealer Sign In" (https://www.emtek.com/dealer-sign-in/) and then select "Product Displays".

Placing a Display Order

Please contact your local sales representative for ordering information.

Product for use on Displays in your Showroom

Thank you for considering EMTEK products for use on door displays and kitchen/bath vignettes installed in your showroom. Please contact your local sales representative for ordering information.

MINIMUM ADVERTISED PRICE POLICY

Effective February 6, 2017

EMTEK has determined that in order to better compete against existing competitors it must exercise a greater degree of control over the distribution of its products. Therefore, all sales of EMTEK products will be subject to this Policy. This Policy has been unilaterally adopted and will be enforced strictly and uniformly.

Although resellers remain free to establish their own resale prices, to the extent that any customer elects to advertise products of EMTEK in any manner, that is in print, in electronic media, on its website, etc., and provides price information for such products, that price information must be no less than List Price less 20%, this is the Minimum Advertised Price (MAP). Advertisements and offers to sell that do not include a particular price, but require further action that implies a price that is lower than the Minimum Advertised Price violate the MAP Policy. Examples of such unauthorized advertisements include "drop in cart" pricing, "add to cart" pricing, "click to see" pricing, and discount coupon pricing. Also prohibited are advertisements that indicate that discounts may be available when a customer takes specific action that goes beyond buying the product, such as "special price option" or "name your price."

To assure fair business practices, we will strictly enforce this policy. Violations of this MAP Policy will include termination of our business relationship with a customer. On the first offense there will be a written notice counseling any customer that disregards this policy. Any customer who violates the policy a second time, within one year of receiving a written notice of a first violation, will be terminated.

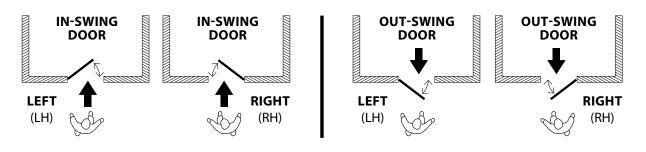
EMTEK will not discuss any conditions of acceptance related to this Policy, as it is non-negotiable and will not be altered for any dealer. In addition, EMTEK neither solicits, nor will it accept, any assurance of compliance with this Policy. Nothing in this Policy shall constitute an agreement between EMTEK and any reseller that the reseller will comply with this Policy. For more information, please email to: mapp.emtek@emtek.com

SELECT BRASS LEVERS



* Note: You will need to ensure the necessary opening/closing clearance when using certain lever designs. Dimensions from the center of the stem to the end of the lever overhang have been provided: T-Bar ¾".

Determining handing for door hardware is different than determining handing for carpentry (ordering and hanging doors). If you follow the standard carpentry rules for handing door hardware, instead of following the diagram below, there is a good chance you may end up with a lock that is handed incorrectly. Please refer to the diagram below and if you have any questions, call Customer Service at (800) 356-2741, Option 1.




HANDING OF DOOR IS ALWAYS DETERMINED FROM THE OUTSIDE

SELECT Brass Levers

	US4	US7	US10B	US14 Lifetime	US15	US15A	US19	US26	US3NL
L-Square Faceted (LS.FA)	•	•	•	•	•		•	•	•
L-Square Hammered (LS.HA)	•	•	•	•	•		•	•	•
L-Square Knurled (LS.KN)	•	•	•	•	•	•	•	•	•
L-Square Straight Knurled (LS.SK)	•	•	•	•	•	•	•	•	•
L-Square Tribeca (LS.TR)	•	•	•	•	•		•	•	•
L-Square Smooth (LS.SM)	•	•	•	•	•	•	•	•	•
L-Square Green Marble (LS.MRGN)	•	•	•	•	•	•	•	•	•
L-Square Rosso Levanto (LS.MRRD)	•	•	•	•	•	•	•	•	•
L-Square White Marble (LS.MRWH)	•	•	•	•	•	•	•	•	•
L-Square Light Terrazzo (LS.TZLT)	•	•	•	•	•	•	•	•	•
L-Square Dark Walnut (LS.WNWD)	•	•	•	•	•	•	•	•	•
T-Bar Faceted (TA.FA)	•	•	•	•	•		•	•	•
T-Bar Hammered (TA.HA)	•	•	•	•	•		•	•	•
T-Bar Knurled (TA.KN)	•	•	•	•	•	•	•	•	•
T-Bar Straight Knurled (TA.SK)	•	•	•	•	•	•	•	•	•
T-Bar Tribeca (TA.TR)	•	•	•	•	•		•	•	•
T-Bar Smooth (TA.SM)	•	•	•	•	•	•	•	•	•
T-Bar Green Marble (TA.MRGN)	•	•	•	•	•	•	•	•	•
T-Bar Rosso Levanto (TA.MRRD)	•	•	•	•	•	•	•	•	•
T-Bar White Marble (TA.MRWH)	•	•	•	•	•	•	•	•	•
T-Bar Light Terrazzo (TA.TZLT)	•	•	•	•	•	•	•	•	•
T-Bar Dark Walnut (TA.WNWD)	•	•	•	•	•	•	•	•	•
R-Bar Faceted (RA.FA)	•	•	•	•	•		•	•	•
R-Bar Hammered (RA.HA)	•	•	•	•	•		•	•	•
R-Bar Knurled (RA.KN)	•	•	•	•	•	•	•	•	•
R-Bar Straight Knurled (RA.SK)	•	•	•	•	•	•	•	•	•
R-Bar Tribeca (RA.TR)	•	•	•	•	•		•	•	•
R-Bar Smooth (RA.SM)	•	•	•	•	•	•	•	•	•
R-Bar Green Marble (RA.MRGN)	•	•	•	•	•	•	•	•	•
R-Bar Rosso Levanto (RA.MRRD)	•	•	•	•	•	•	•	•	•
R-Bar White Marble (RA.MRWH)	•	•	•	•	•	•	•	•	•
R-Bar Light Terrazzo (RA.TZLT)	•	•	•	•	•	•	•	•	•
R-Bar Dark Walnut (RA.WNWD)	•	•	•	•	•	•	•	•	•

MODERN BRASS LEVERS



TRADITIONAL AND TRANSITIONAL BRASS LEVERS




ARTS & CRAFTS



* Note: You will need to ensure the necessary opening/closing clearance when using certain lever designs. Dimensions from the center of the stem to the end of the lever overhang have been provided: Geneva 11/8", Myles 3/4", Freestone 1".

		US3 Lifetime	US4	US7	US10B	US14 Lifetime	US15	US15A	US19	US26	US3NL
Modern	Athena Lever (ATN)		•	•	•	•	•		•	•	•
Classic Brass	Helios Lever (HLO)		•	•	•	•	•		•	•	•
Levers	Hermes Lever (HER)		•	•	•	•	•		•	•	•
	Luzern Lever (LU)		•	•	•	•	•		•	•	•
	Poseidon Lever (POS)		•	•	•	•	•		•	•	•
	Stuttgart Lever (STU)		•	•	•	•	•		•	•	•
Modern	Argos Lever (AG)		•	•	•	•	•		•	•	•
Designer	Aston Lever (AST)		•	•	•	•	•		•	•	•
Brass Levers	Basel Lever (BA)		•	•	•	•	•		•	•	•
	Breslin Lever (BRL)		•	•	•	•	•		•	•	•
	Dumont Lever (DT)		•	•	•	•	•		•	•	•
	Freestone Lever (FRL)		•	•	•	•	•		•	•	•
	Geneva Lever (GV)		•	•	•	•	•		•	•	•
	Hercules Lever (HEC)		•	•	•	•	•		•	•	•
	Mercury Lever (MC)		•	•	•	•	•		•	•	•
	Myles Lever (MYL)		•	•	•	•	•		•	•	•
	Sion Lever (SIO)		•	•	•	•	•		•	•	•
	Spencer Lever (SPN)		•	•	•	•	•		•	•	•
	Triton Lever (TRT)		•	•	•	•	•		•	•	•
Classic	Cortina Lever (C)	•	•	•	•	•	•	•	•	•	•
Brass	Manning Lever (MNG)	•	•	•	•	•	•	•	•	•	•
Levers	Merrimack Lever (ME)	•	•	•	•	•	•	•	•	•	•
	Milano Lever (M)	•	•	•	•	•	•	•	•	•	•
	Turino Lever (T)	•	•	•	•	•	•	•	•	•	•
Designer Brass	Coventry Lever (CV)	•		•	•		•	•		•	•
Levers	Elan Lever (EN)	•		•	•		•	•		•	•
	Ribbon & Reed Lever (RBL)	•		•	•		•	•		•	•
	Rope Lever (RL)	•		•	•		•	•		•	•
	Rustic Lever (R)	•		•	•		•	•		•	•
	Santa Fe Lever (SF)	•		•	•		•	•		•	•
	Wembley Lever (WM)	•		•	•		•	•		•	•
Arts & Crafts	Arts & Crafts Lever (AC)				•		•		•		•
Levers	Hammered Lever (HM)				•		•		•		•


SANDCAST BRONZE LEVERS



TUSCANY BRONZE LEVERS



WROUGHT STEEL LEVERS



STAINLESS STEEL LEVERS



* Note: You will need to ensure the necessary opening/closing clearance when using certain lever designs. Dimensions from the center of the stem to the end of the lever overhang have been provided: Yuma 11/4".

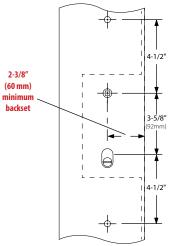
		FB	МВ	TWB
Sandcast	Aurora Lever (AR)	•	•	•
Bronze Levers	Bryce Lever (BR)	•	•	•
	Cimarron Lever (CR)	•	•	•
	Cody Lever (CD)	•	•	•
	Durango Lever (D)	•	•	•
	Lariat Lever (LR)	•	•	•
	Mariposa Lever (MA)	•	•	•
	Montrose Lever (MT)	•	•	•
	Teton Lever (TT)	•	•	•
	Yuma Lever (YM)	•	•	•
Tuscany	Medici Lever (MDI)	•	•	
Bronze Levers	Napoli Lever (NA)	•	•	
	Octagon Lever (OCL)	•	•	
	Padua Lever (PD)	•	•	
			FBS	sws
Wrought	Lafayette Lever (L)		FBS	sws
Wrought Steel Levers	Lafayette Lever (L) Normandy Lever (N)			sws •
Steel				• • •
Steel Levers	Normandy Lever (N) San Carlos Lever (SC)			sws
Steel Levers Stainless	Normandy Lever (N)			•
Steel Levers	Normandy Lever (N) San Carlos Lever (SC)			• • •
Steel Levers Stainless Steel	Normandy Lever (N) San Carlos Lever (SC) Athena Lever (AT)			• • • • • • • • • • • • • • • • • • •
Steel Levers Stainless Steel	Normandy Lever (N) San Carlos Lever (SC) Athena Lever (AT) Cologne Lever (CO)			• • • • • • • • • • • • • • • • • • •
Steel Levers Stainless Steel	Normandy Lever (N) San Carlos Lever (SC) Athena Lever (AT) Cologne Lever (CO) Dresden Lever (DD)			• • • • • • • • • • • • • • • • • • •
Steel Levers Stainless Steel	Normandy Lever (N) San Carlos Lever (SC) Athena Lever (AT) Cologne Lever (CO) Dresden Lever (DD) Helios Lever (HL)			\$ 55
Steel Levers Stainless Steel	Normandy Lever (N) San Carlos Lever (SC) Athena Lever (AT) Cologne Lever (CO) Dresden Lever (DD) Helios Lever (HL) Hercules Lever (HS)			\$ 55
Steel Levers Stainless Steel	Normandy Lever (N) San Carlos Lever (SC) Athena Lever (AT) Cologne Lever (CO) Dresden Lever (DD) Helios Lever (HL) Hercules Lever (HS) Hermes Lever (HES)			\$ \$\$\$

LARGE MULTI POINT ENTRY SETS

American Cylinder Hub, Above / Below Handle 35/8" Center to Center

23/8" Minimum Backset Required ref. G-U®

Each Multi Point Lock Trim now includes the Spring Assist function which returns the lever to the neutral position and eliminates sagging handles.





BRASS PLATES, MODERN RECTANGULAR STYLE	Product Code	Lever Style (LH/RH)	Finish	List Price
Sets with 2 ½" x 17 ½" Plates		See Pages 10-13 for	Satin Brass (US4)	\$594
Keyed with American Cylinder, Hub ABOVE Handle (Schlage® Keyway standard, Weiser® Keyway optional, rekeyable)	1L1R21	Brass Lever Options.	Oil Rubbed Bronze (US10B) Polished Nickel - Lifetime (US14) Satin Nickel (US15)	
Non-Keyed Passage	1L1R22		Flat Black (US19)	
Non-Keyed American Style Thumbturn Inside	1L1R23		Polished Chrome (US26) Unlacquered Brass (US3NL)*	
Non-Keyed Fixed Handle Outside, Operating Handle Inside	1L1R24			
Dummy Pair	1L1R25			
Keyed with American Cylinder, Hub BELOW Handle (Schlage® Keyway standard, Weiser® Keyway optional, rekeyable)	1L1R11			
Non-Keyed Passage	1L1R12			
Non-Keyed American Style Thumbturn Inside	1L1R13		*Unlacquered Brass (US3NL)	
Non-Keyed Fixed Handle Outside, Operating Handle Inside	1L1R14		finish available for a \$25 List Price	
Dummy Pair	1L1R15		upcharge per item.	

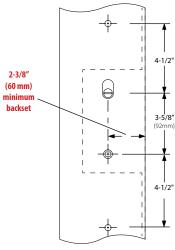
Handing Required

- Key codes may be specified. Fits standard door thickness of 1¾". Specify if thicker.
- Set includes plates, handles and cylinders (where applicable). Multi Point lock mechanism is not included.
- Not available for use with interconnect device.

Weiser®(WR5) Keyway

- Specify by adding "W" to the beginning of Product Code.
- No upcharge for cylinder substitution. Can be keyed into existing Weiser® system.

Ref. G-U° LARGE MULTI POINT ENTRY SETS





BRASS PLATES, MELROSE STYLE	Product Code	Lever Style (LH/RH)	Finish	List Price
Sets with 2 1/8" x 17 1/2" Plates		See Pages 10-13 for	Polished Brass - Lifetime (US3)	\$594
Keyed with American Cylinder, Hub ABOVE Handle (Schlage® Keyway standard, Weiser® Keyway optional, rekeyable)	1L1M21	Brass Lever Options.	French Antique (US7) Oil Rubbed Bronze (US10B) Polished Nickel - Lifetime (US14) Satin Nickel (US15) Pewter (US15A) Flat Black (US19) Polished Chrome (US26) Unlacquered Brass (US3NL)*	
Non-Keyed Passage	1L1M22			
Non-Keyed American Style Thumbturn Inside	1L1M23			
Non-Keyed Fixed Handle Outside, Operating Handle Inside	1L1M24			
Dummy Pair	1L1M25			
Keyed with American Cylinder, Hub BELOW Handle (Schlage® Keyway standard, Weiser® Keyway optional, rekeyable)	1L1M11			
Non-Keyed Passage	1L1M12			
Non-Keyed American Style Thumbturn Inside	1L1M13		*Unlacquered Brass (US3NL)	
Non-Keyed Fixed Handle Outside, Operating Handle Inside	1L1M14		finish available for a \$25 List Price	
Dummy Pair	1L1M15		upcharge per item.	

Handing Required

- Key codes may be specified. Fits standard door thickness of 1¾". Specify if thicker.
- Set includes plates, handles and cylinders (where applicable). Multi Point lock mechanism is not included.
- Not available for use with interconnect device.

Weiser®(WR5) Keyway

- Specify by adding "W" to the beginning of Product Code.
- No upcharge for cylinder substitution. Can be keyed into existing Weiser® system.

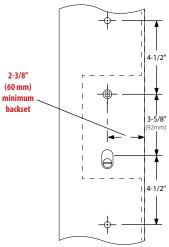
emtek.com 800.356.2741

LARGE MULTI POINT ENTRY SETS

American Cylinder Hub, Above / Below Handle 35/8" Center to Center

23%" Minimum Backset Required ref. G-U®

Each Multi Point Lock Trim now includes the Spring Assist function which returns the lever to the neutral position and eliminates sagging handles.






SANDCAST BRONZE PLATES, ARCHED STYLE	Product Code	Lever Style (LH/RH)	Finish	List Price
Sets with 3" x 17 1/2" Plates		See Pages 14-15	Flat Black Bronze (FB)	\$763
Keyed with American Cylinder, Hub ABOVE Handle (Schlage® Keyway standard, Weiser® Keyway optional, rekeyable)	1L1A21	for Sandcast Bronze Lever Options.	Medium Bronze (MB) Tumbled White Bronze (TWB)	
Non-Keyed Passage	1L1A22			
Non-Keyed American Style Thumbturn Inside	1L1A23			
Non-Keyed Fixed Handle Outside, Operating Handle Inside	1L1A24			
Dummy Pair	1L1A25			
Keyed with American Cylinder, Hub BELOW Handle (Schlage® Keyway standard, Weiser® Keyway optional, rekeyable)	1L1A11			
Non-Keyed Passage	1L1A12			
Non-Keyed American Style Thumbturn Inside	1L1A13			
Non-Keyed Fixed Handle Outside, Operating Handle Inside	1L1A14			
Dummy Pair	1L1A15			

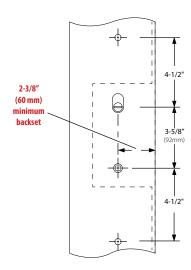
Handing Required

- Key codes may be specified. Fits standard door thickness of 1¾". Specify if thicker.
- Set includes plates, handles and cylinders (where applicable). Multi Point lock mechanism is not included.
- Not available for use with interconnect device.

Weiser®(WR5) Keyway

- Specify by adding "W" to the beginning of Product Code.
- No upcharge for cylinder substitution. Can be keyed into existing Weiser® system.





Keyed Plates with American Cylinder Includes non-keyed thumbturn inside

Standard Door Thickness: 15%" to 134"

- Single cylinder tailpiece
- 3 ¾" Steel spindle
- 2" Rosette screws

Extended Door Thickness: Over 1¾" to 2¾"

- Long single cylinder tailpiece for 1 1/8" 2 1/4" thick door
- Extra long single cylinder tailpiece for 2 %" thick door
- 4 1/2" Steel spindle
- 2" Rosette screws for 1 1/8" 2" thick door
- 2 1/2" Rosette screws for 2 1/8" 2 3/8" thick door

Extended Door Thickness: Over 23/8" to 3"

- Extra long single cylinder tailpiece
- 5" Steel spindle
- 2 1/2" Rosette screws for 2 1/2" thick door
- 3" Rosette screws for 2 %" 3" thick door

Non-Keyed Plates Includes non-keyed passage, fixed handle out/operating handle in, and dummy (uses screws only)

Standard Door Thickness: 15%" to 134"

- Thumbturn tailpiece
- 3 ¾" Steel spindle
- 2" Half spindle for fixed handle out/operating handle in
- 2" Rosette screws

Extended Door Thickness: Over 13/4" to 23/8"

- \bullet Long Thumbturn tailpiece for 1 % 2 1/4 thick door
- Extra long thumbturn tailpiece for 2 \%" thick door
- 4 1/2" Steel spindle
- 2" Half spindle for fixed handle out/operating handle in
- 2" Rosette screws for 1 1/8" 2" thick door
- 2 1/2" Rosette screws for 2 1/8" 2 3/8" thick door

Extended Door Thickness: Over 23/8" to 3"

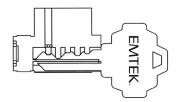
- Extra long thumbturn tailpiece
- 5" Steel spindle
- \bullet 2 ½" Half spindle for fixed handle out/operating handle in
- 2 ½" Rosette screws for 2 ½" thick door
- 3" Rosette screws for 2 %" 3" thick door

Charge for Re-Keying - \$3 (NET) per cylinder

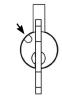
- Keying to Code
- Order by indicating "**Key Code XXXXX**" next to applicable locks
- Keying Alike
- Order by indicating "Keyed Alike" next to applicable locks if only one keyed alike group is wanted
- If ordering multiple groups (houses) indicate "**Keyed Alike House** # "next to applicable locks

Charge for Construction Keying - \$4 (NET) per cylinder

- Locks that are both construction keyed and keyed alike in a house group will be charged a total of \$7 (NET) per cylinder
- Lost ball system
- Last four pin locations drilled for lost ball application
- · Master key pins used for code variability
- Construction keys and owner keys sent separately
- Order by indicating "Construction Keyed, House #_" next to applicable locks



Construction devices used on one or more of last four positions



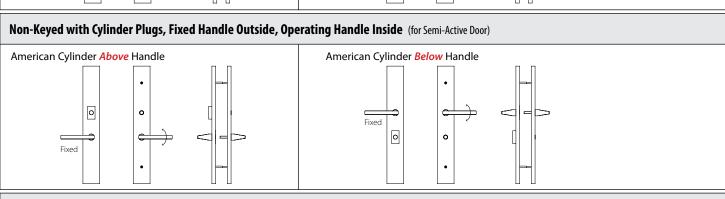
Dimples drilled in plug in this position


emtek.com 800.356,2741 19

LARGE MULTI POINT ENTRY SETS Specification Sheet for Components and Door Thickness

Keyed with American Cylinder (for Active Door, Schlage® Keyway Standard, Weiser® Keyway Optional, Rekeyable) American Cylinder Above Handle Non-Keyed with Cylinder Plugs, Passage (for Semi-Active Door) American Cylinder Above Handle American Cylinder Below Handle American Cylinder Below Handle Cylinder Plugs, Passage (for Semi-Active Door) American Cylinder Above Handle

American Cylinder Above Handle American Cylinder Below Handle Output Output





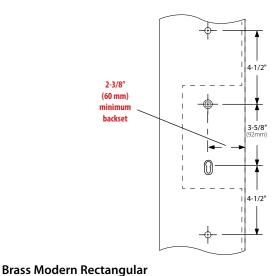
20 emtek.com 800.356.2741

LARGE MULTI POINT ENTRY SETS

Euro Cylinder Hub, Below Handle 35/8" Center-to-Center

23/8" Minimum Backset Required ref. G-U®

Each Multi Point Lock Trim now includes the Spring Assist function which returns the lever to the neutral position and eliminates sagging handles.





BRASS PLATES, MODERN RECTANGULAR STYLE	Product Code	Lever Style (LH/RH)	Finish	List Price
Sets with 2 ½" x 17 ½" Plates		See Pages 10-13 for	Satin Brass (US4)	\$594
Keyed with Euro Cylinder, Hub BELOW Handle (Schlage® Keyway standard, Rekeyable)	1L1R51	Brass Lever Options.	Oil Rubbed Bronze (US10B) Polished Nickel - Lifetime (US14) Satin Nickel (US15) Flat Black (US19) Polished Chrome (US26) Unlacquered Brass (US3NL)*	
Non-Keyed Passage	1L1R52			
Non-Keyed Euro Style Thumbturn Inside	1L1R53			
Non-Keyed Fixed Handle Outside, Operating Handle Inside	1L1R54			
Dummy Pair	1L1R55			
			*Unlacquered Brass (US3NL) finish available for a \$25 List Price upcharge per item.	

Handing Required

- Key codes may be specified. Fits standard door thickness of 134". Specify if thicker.
- Set includes plates, handles and cylinders (where applicable). Multi Point lock mechanism is not included.
- Not available for use with interconnect device.

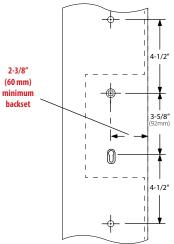
Weiser® keyway & Construction Key NOT available for Euro cylinder.

LARGE MULTI POINT ENTRY SETS

Euro Cylinder Hub, Below Handle 35/8" Center-to-Center

23/8" Minimum Backset Required ref. G-U®

Each Multi Point Lock Trim now includes the Spring Assist function which returns the lever to the neutral position and eliminates sagging handles.





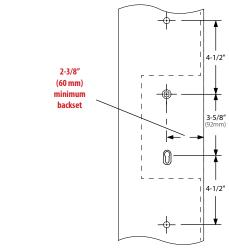
BRASS PLATES, MELROSE STYLE	Product Code	Lever Style (LH/RH)	Finish	List Price
Sets with 2 %" x 17 ½" Plates Keyed with Euro Cylinder, Hub BELOW Handle (Schlage® Keyway standard, Rekeyable) Non-Keyed Passage Non-Keyed Euro Style Thumbturn Inside Non-Keyed Fixed Handle Outside, Operating Handle Inside	1L1M51 1L1M52 1L1M53 1L1M54	Lever Style (LH/RH) See Pages 10-13 for Brass Lever Options.	Polished Brass - Lifetime (US3) French Antique (US7) Oil Rubbed Bronze (US10B) Polished Nickel - Lifetime (US14) Satin Nickel (US15) Pewter (US15A) Flat Black (US19) Polished Chrome (US26)	\$594
Dummy Pair	1L1M55		*Unlacquered Brass (US3NL)* *Unlacquered Brass (US3NL) finish available for a \$25 List Price upcharge per item.	

Handing Required

- Key codes may be specified. Fits standard door thickness of 134". Specify if thicker.
- Set includes plates, handles and cylinders (where applicable). Multi Point lock mechanism is not included.
- Not available for use with interconnect device.

Weiser® keyway & Construction Key NOT available for Euro cylinder.

Ref. G-U° LARGE MULTI POINT ENTRY SETS





SANDCAST BRONZE PLATES, ARCHED STYLE	Product Code	Lever Style (LH/RH)	Finish	List Price
Sets with 3" x 171/2" Plates		See Pages 14-15 for	Flat Black Bronze (FB)	\$763
Keyed with Euro Cylinder, Hub BELOW Handle (Schlage® Keyway standard, Rekeyable)	1L1A51	Sandcast Bronze Lever Options.	Medium Bronze (MB) Tumbled White Bronze (TWB)	
Non-Keyed Passage	1L1A52			
Non-Keyed Euro Style Thumbturn Inside	1L1A53			
Non-Keyed Fixed Handle Outside, Operating Handle Inside	1L1A54			
Dummy Pair	1L1A55			


Handing Required

- \bullet Key codes may be specified. Fits standard door thickness of $1\frac{3}{4}$ ". Specify if thicker.
- Set includes plates, handles and cylinders (where applicable). Multi Point lock mechanism is not included.
- Not available for use with interconnect device.

Weiser® keyway & Construction Key NOT available for Euro cylinder.

emtek.com 800.356.2741

LARGE MULTI POINT ENTRY SETS Specification Sheet for Components and Door Thickness



Keyed Plates with Euro Profile Cylinder

Standard Door Thickness: 15%" to 134"

- 3 5/32" Euro profile cylinder
- 3 ¾" Steel spindle
- 2" Rosette screws

Extended Door Thickness: Over 13/4" to 23/8"

- 3 5/32" Euro profile cylinder for 1 1/8" 2 1/8" thick door
- 3 11/32" Euro profile cylinder for 2 1/4" 2 3/8" thick door
- 4 1/2" Steel spindle
- 2" Rosette screws for 1 1/8" 2" thick door
- 2 1/2" Rosette screws for 2 1/8" 2 3/8" thick door

Extended Door Thickness: Over 23/8" to 27/8"

4-1/2

3-5/8

4-1/2"

- 3 17/32" Euro profile cylinder for 2 1/2" thick door
- 4" Euro profile cylinder for 2 1/8" 2 1/8" thick door
- 5" Steel spindle

CY4-ERHLF19TT

CY4-FRHI F21TT

CY4-ERHLF23TT

• 2 1/2" Rosette screws for 2 1/2" thick door

2-3/8" (60 mm) minimum backset

• 3" Rosette screws for 2 %" - 3" thick door

Non-Keyed Plates Includes non-keyed passage, fixed handle out/operating handle in, and dummy (uses screws only)

Standard Door Thickness: 15%" to 134"

- 1 31/32" Euro profile cylinder
- 3 ¾" Steel spindle
- 2" Half spindle for fixed handle out/operating handle in
- 2" Rosette screws

Extended Door Thickness: Over 134" to 23%"

- 4 1/2" Steel spindle
- 2" Half spindle for fixed handle out/operating handle in
- 2" Rosette screws for 1 1/8" 2" thick door
- 2 ½" Rosette screws for 2 1/8" 2 3/8" thick door

Extended Door Thickness: Over 23/8" to 27/8"

- 5" Steel spindle
- 2 ½" Half spindle for fixed handle out/operating handle in
- 2 1/2" Rosette screws for 2 1/2" thick door
- 3" Rosette screws for 2 %" 3" thick door

Charge for Re-Keying - \$3 (NET) per cylinder

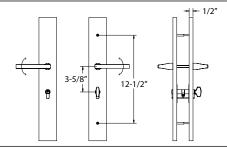
- · Keying to Code
- Order by indicating "Key Code XXXXX" next to applicable locks
- Keying Alike
- Order by indicating "Keyed Alike" next to applicable locks if only one keyed alike group is wanted
- If ordering multiple groups (houses) indicate "**Keyed Alike House #** "next to applicable locks

24 emtek.com 800.356.2741

Specification Sheet for Trim and Cylinder Styles LARGE MULTI POINT ENTRY SETS

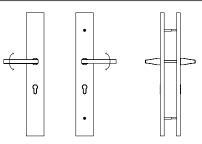
Keyed with Euro Profile Cylinder (for Active Door, Schlage® Keyway Standard, Rekeyable)

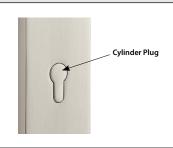
Euro Cylinder Below Handle



Non-Keyed with Cylinder Plugs, Passage (for Semi-Active Door)

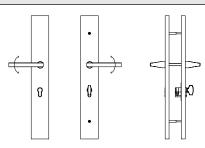
Euro Cylinder Below Handle





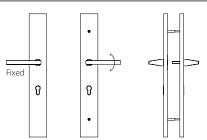
Non-Keyed with Cylinder Plug, Euro Profile Style Thumbturn Inside (for Active Door)

Euro Cylinder **Below** Handle



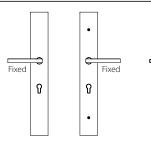
Non-Keyed with Cylinder Plugs, Fixed Handle Outside, Operating Handle Inside (for Semi-Active Door)

Euro Cylinder *Below* Handle



Dummy Pair with Cylinder Plugs (for Non-Active Door)

Euro Cylinder **Below** Handle



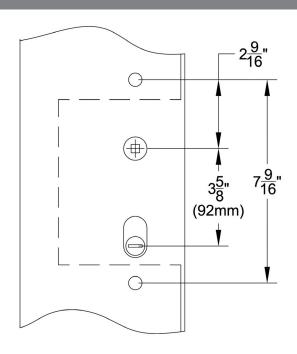
emtek.com 800.356.2741 **25**

DOOR CONFIGURATION #1

American Cylinder Hub Below Handle 35/8" Center-to-Center

ref. Atrium®, G-U®, KML by Andersen®, Andersen® Marvin Integrity®, Paddock Lockmaster™, Superior®

Each Multi Point Lock Trim now includes the Spring Assist function which returns the lever to the neutral position and eliminates sagging handles.







BRASS PLATES, CONCORD STYLE	Product Code	Lever Style (LH/RH)	Finish	List Price
Sets with 1½" x 11" Plates		See Pages 10-13 for	Polished Brass - Lifetime (US3)	\$331
Keyed with American Cylinder (Schlage® Keyway standard, Weiser® Keyway optional, rekeyable)	1171	Brass Lever Options.	French Antique (US7) Oil Rubbed Bronze (US10B) Polished Nickel - Lifetime (US14)	
Non-Keyed Passage	1172		Satin Nickel (US15)	
Non-Keyed American Style Thumbturn Inside	1173		Pewter (US15A)	
Non-Keyed Fixed Handle Outside, Operating Handle Inside	1174		Flat Black (US19) Polished Chrome (US26)	
Dummy Pair	1175		Unlacquered Brass (US3NL)*	
Sets with 2" x 101/2" Plates				
Keyed with American Cylinder (Schlage® Keyway standard, Weiser® Keyway optional, rekeyable)	1181	-		
Non-Keyed Passage	1182		VII. 1. 1. 1. (1162.)	
Non-Keyed American Style Thumbturn Inside	1183		*Unlacquered Brass (US3NL)	
Non-Keyed Fixed Handle Outside, Operating Handle Inside	1184		finish available for a \$20 List Price	
Dummy Pair	1185		upcharge per item.	

Handing Required

- Key codes may be specified. Fits standard door thickness of 1¾". Specify if thicker.
- Set includes plates, handles and cylinders (where applicable). Multi Point lock mechanism is not included.

Weiser®(WR5) Keyway

- Specify by adding "W" to the beginning of Product Code.
- No upcharge for cylinder substitution. Can be keyed into existing Weiser® system.





BRASS PLATES, MODERN STYLE	Product Code	Lever Style (LH/RH)	Finish	List Price
Sets with 1½" x 11" Plates		See Pages 10-13 for	Satin Brass (US4)	\$331
Keyed with American Cylinder (Schlage® Keyway standard, Weiser® Keyway optional, rekeyable)	11A1		Oil Rubbed Bronze (US10B) Polished Nickel - Lifetime (US14) Satin Nickel (US15)	
Non-Keyed Passage	11A2		Flat Black (US19)	
Non-Keyed American Style Thumbturn Inside	11A3		, ,	
Non-Keyed Fixed Handle Outside, Operating Handle Inside	11A4		Unlacquered Brass (US3NL)*	
Dummy Pair	11A5			
Sets with 2" x 10" Plates				
Keyed with American Cylinder (Schlage® Keyway standard, Weiser® Keyway optional, rekeyable)	11 B 1			
Non-Keyed Passage	11 B 2	- - -		
Non-Keyed American Style Thumbturn Inside	11 B 3		*Unlacquered Brass (US3NL)	
Non-Keyed Fixed Handle Outside, Operating Handle Inside	11 B 4		finish available for a \$20 List Price	
Dummy Pair	11 B 5		upcharge per item.	





STAINLESS STEEL PLATES, MODERN STYLE	Product Code	Lever Style (LH/RH)	Finish	List Price
Sets with 11/2" x 11" Plates		See Pages 14-15 for	Brushed Stainless Steel (SS)	\$331
Keyed with American Cylinder	11A1	Stainless Steel Lever Options.		
(Schlage® Keyway standard, Weiser® Keyway optional, rekeyable)				
Non-Keyed Passage	11A2			
Non-Keyed American Style Thumbturn Inside	11A3			
Non-Keyed Fixed Handle Outside, Operating Handle Inside	11A4			
Dummy Pair	11A5			
Sets with 2" x 10" Plates				
Keyed with American Cylinder	11 B 1			
(Schlage® Keyway standard, Weiser® Keyway optional, rekeyable)				
Non-Keyed Passage	11 B 2			
Non-Keyed American Style Thumbturn Inside	11 B 3			
Non-Keyed Fixed Handle Outside, Operating Handle Inside	11 B 4			
Dummy Pair	11 B 5			

Handing Required

- Key codes may be specified. Fits standard door thickness of 1¾". Specify if thicker.
- Set includes plates, handles and cylinders (where applicable). Multi Point lock mechanism is not included.

Weiser®(WR5) Keyway

- Specify by adding "W" to the beginning of Product Code.
- No upcharge for cylinder substitution. Can be keyed into existing Weiser® system.

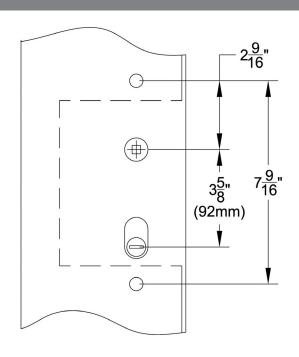
emtek.com 800.356.2741 27

DOOR CONFIGURATION #1

American Cylinder Hub Below Handle 35/8" Center-to-Center

ref. Atrium®, G-U®, KML by Andersen®, Andersen® Marvin Integrity®, Paddock Lockmaster™, Superior®

Each Multi Point Lock Trim now includes the Spring Assist function which returns the lever to the neutral position and eliminates sagging handles.







SANDCAST BRONZE PLATES, ARCHED STYLE	Product Code	Lever Style (LH/RH)	Finish	List Price
Sets with 11/2" x 11" Plates		See Pages 14-15 for Sandcast Bronze	Flat Black Bronze (FB)	\$369
Keyed with American Cylinder (Schlage® Keyway standard, Weiser® Keyway optional, rekeyable)	1111	Lever Options.	Medium Bronze (MB) Tumbled White Bronze (TWB)	
Non-Keyed Passage	1112			
Non-Keyed American Style Thumbturn Inside	1113			
Non-Keyed Fixed Handle Outside, Operating Handle Inside	1114			
Dummy Pair	1115			
Sets with 2" x 10" Plates				
Keyed with American Cylinder (Schlage® Keyway standard, Weiser® Keyway optional, rekeyable)	1121			
Non-Keyed Passage	1122			
Non-Keyed American Style Thumbturn Inside	1123			
Non-Keyed Fixed Handle Outside, Operating Handle Inside	1124			
Dummy Pair	1125			

Handing Required

- Key codes may be specified. Fits standard door thickness of 1¾". Specify if thicker.
- Set includes plates, handles and cylinders (where applicable). Multi Point lock mechanism is not included.

Weiser®(WR5) Keyway

- Specify by adding "W" to the beginning of Product Code.
- No upcharge for cylinder substitution. Can be keyed into existing Weiser® system.





SANDCAST BRONZE PLATES, RECTANGULAR STYLE	Product Code	Lever Style (LH/RH)	Finish	List Price
Sets with 11/2" x 11" Plates		See Pages 14-15 for	Flat Black Bronze (FB)	\$369
Keyed with American Cylinder (Schlage® Keyway standard, Weiser® Keyway optional, rekeyable)	1151	Sandcast Bronze Lever Options.	Medium Bronze (MB) Tumbled White Bronze (TWB)	
Non-Keyed Passage	1152			
Non-Keyed American Style Thumbturn Inside	1153			
Non-Keyed Fixed Handle Outside, Operating Handle Inside	1154			
Dummy Pair	1155			
Sets with 2" x 10" Plates				
Keyed with American Cylinder (Schlage® Keyway standard, Weiser® Keyway optional, rekeyable)	1161			
Non-Keyed Passage	1162			
Non-Keyed American Style Thumbturn Inside	1163			
Non-Keyed Fixed Handle Outside, Operating Handle Inside	1164			
Dummy Pair	1165			





TUSCANY BRONZE PLATES, TUSCANY STYLE	Product Code	Lever Style (LH/RH)	Finish	List Price
Sets with 1½" x 11½" Plates		See Pages 14-15 for	Flat Black Bronze (FB)	\$369
Keyed with American Cylinder (Schlage® Keyway standard, Weiser® Keyway optional, rekeyable)	1131	Tuscany Bronze Lever Options.	Medium Bronze (MB)	
Non-Keyed Passage	1132			
Non-Keyed American Style Thumbturn Inside	1133			
Non-Keyed Fixed Handle Outside, Operating Handle Inside	1134			
Dummy Pair	1135			
Sets with 2" x 101/2" Plates				
Keyed with American Cylinder (Schlage® Keyway standard, Weiser® Keyway optional, rekeyable)	1141			
Non-Keyed Passage	1142			
Non-Keyed American Style Thumbturn Inside	1143			
Non-Keyed Fixed Handle Outside, Operating Handle Inside	1144	1		
Dummy Pair	1145			

Handing Required


- Key codes may be specified. Fits standard door thickness of 1¾". Specify if thicker.
- $\bullet \ \, \text{Set includes plates, handles and cylinders (where applicable)}. \ Multi \ Point \ lock \ mechanism \ is \ not \ included. \\$

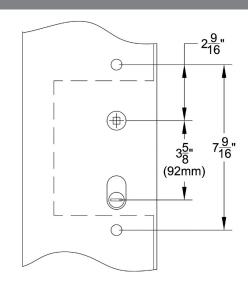
Weiser®(WR5) Keyway

- Specify by adding "W" to the beginning of Product Code.
- No upcharge for cylinder substitution. Can be keyed into existing Weiser® system.

emtek.com 800.356.2741

Door Configuration # 1 American Cylinder Below Handle 3 5%" Center-to-Center





Keyed Plates with American Cylinder Includes non-keyed thumbturn inside

e	_			45/11-	43/11
Standard	Door	Thickness:	trom	1%" to	13/4"

- Single cylinder tailpiece
- 3 ¾" Steel spindle
- 1 ½" Rosette screws

Extended Door Thickness: Over 1¾" to 2"

- Long single cylinder tailpiece
- 3 34" Steel spindle
- 2" Rosette screws

Extended Door Thickness: Over 2" to 23/4"

- Long single cylinder tailpiece for 2 1/8" 2 1/2" thick door
- Extra long single cylinder tailpiece for 2 %" 2 ¾" thick door
- 4 1/2" Steel spindle
- 2" Rosette screws for 2 1/8" 2 1/4" thick door
- 2 1/2" Rosette screws for 2 3/8" 2 3/4" thick door

Extended Door Thickness: Over 2¾" to 3¼"

- Extra long single cylinder tailpiece
- 5" Steel spindle
- 3" Rosette screws

Non-Keyed Plates Includes non-keyed passage, fixed handle out/operating handle in, and dummy (uses screws only)

Standard Door Thickness: from 15%" to 134"

- Thumbturn tailpiece
- 3 ¾" Steel spindle • 2" Half spindle for fixed handle out/operating
- 1 1/2" Rosette screws

handle in

Extended Door Thickness: Over 13/4" to 2"

- Thumbturn tailpiece • 3 ¾" Steel spindle
- 2" Half spindle for fixed handle out/operating handle in
- 2" Rosette screws

Extended Door Thickness: Over 2" to 2¾"

- Long Thumbturn tailpiece for 2 ½" 2 ½" thick door
- • Extra Long thumbturn tailpiece for 2 $\%^{\prime\prime}$ - 2 $\%^{\prime\prime}$ thick door
- 4 ½" Steel spindle
- 2" Half spindle for fixed handle out/operating handle in
- 2" Rosette screws for 2 1/8" 2 1/4" thick door
- 2 ½" Rosette screws for 2 ¾" 2 ¾" thick door

Extended Door Thickness: Over 234" to 314"

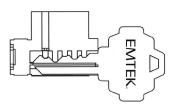
- Extra long thumbturn tailpiece
- 5" Steel spindle
- 2 ½" Half spindle for fixed handle out/operating handle in
- 3" Rosette screws

Charge for Re-Keying - \$3 (NET) per cylinder

- Keying to Code
- Order by indicating "**Key Code XXXXX**" next to applicable locks
- Keying Alike
- Order by indicating "**Keyed Alike**" next to applicable locks if only one keyed alike group is wanted
- If ordering multiple groups (houses) indicate "**Keyed Alike House #**_" next to applicable locks

Charge for Construction Keying - \$4 (NET) per cylinder

- Locks that are both construction keyed and keyed alike in a house group will be charged a total of \$7 (NET) per cylinder
- · Lost ball system
- Last four pin locations drilled for lost ball application
- Master key pins used for code variability
- Construction keys and owner keys sent separately
- Order by indicating "Construction Keyed, House #_" next to applicable locks



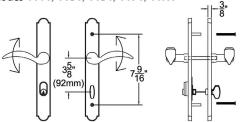
Construction devices used on one or more of last four positions



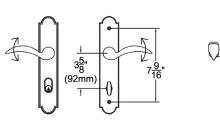
Dimples drilled in plug in this position

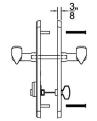
Keyed with American Cylinder (for Active Door, Schlage® Keyway Standard, Weiser® Keyway Optional, Rekeyable)

Product Codes 1111, 1131, 1151, 1171, 11A1



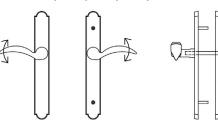
Product Codes 1121, 1141, 1161, 1181, 11B1



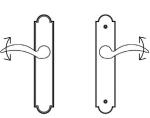


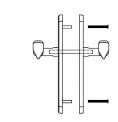
Non-Keyed, Passage (for Semi-Active Door)

Product Codes 1112, 1132, 1152, 1172, 11A2



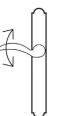
Product Codes 1122, 1142, 1162, 1182, 11B2

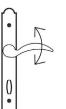


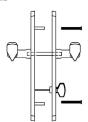


Non-Keyed, American Style Thumbturn Inside (for Active Door)

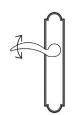
Product Codes 1113, 1133, 1153, 1173, 11A3

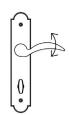


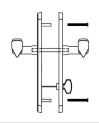




Product Codes 1123, 1143, 1163, 1183, 11B3



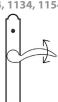


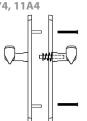


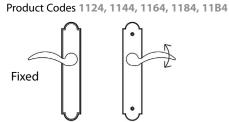
Non-Keyed, Fixed Handle Outside, Operating Handle Inside (for Semi-Active Door)

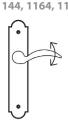
Plates, Product Codes 1114, 1134, 1154, 1174, 11A4

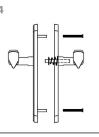






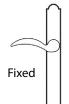


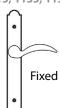


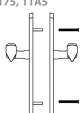


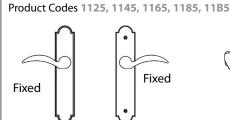
Dummy Pair (for Non-Active Door)

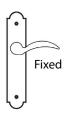
Plates, Product Codes 1115, 1135, 1155, 1175, 11A5

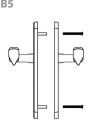












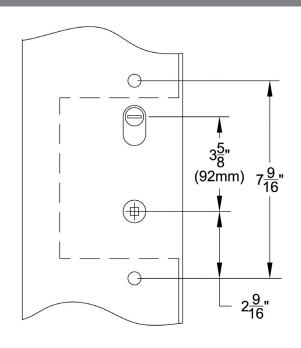
emtek.com 800.356.2741 31

DOOR CONFIGURATION #2

American Cylinder Hub Above Handle 35/8" Center-to-Center

ref. BiltBest®, G-U®, Hurd® (Energy Saver), Andersen®

Each Multi Point Lock Trim now includes the Spring Assist function which returns the lever to the neutral position and eliminates sagging handles.







BRASS PLATES, CONCORD STYLE	Product Code	Lever Style (LH/RH)	Finish	List Price
Sets with 1½" x 11" Plates		See Pages 10-13 for Brass Lever Options.		\$331
Keyed with American Cylinder (Schlage® Keyway standard, Weiser® Keyway optional, rekeyable)	1271	bruss Lever Options.	French Antique (US7) Oil Rubbed Bronze (US10B) Polished Nickel - Lifetime (US14)	
Non-Keyed Passage	1272	Satin Nickel (US15) Pewter (US15A) Flat Black (US19) Polished Chrome (US26) Unlacquered Brass (US3NI	,	
Non-Keyed American Style Thumbturn Inside	1273		, ,	
Non-Keyed Fixed Handle Outside, Operating Handle Inside	1274			
Dummy Pair	1275		Unlacquered Brass (US3NL)*	
Sets with 2" x 10½" Plates				
Keyed with American Cylinder (Schlage® Keyway standard, Weiser® Keyway optional, rekeyable)	1281	-		
Non-Keyed Passage	1282			
Non-Keyed American Style Thumbturn Inside	1283		*Unlacquered Brass (US3NL)	
Non-Keyed Fixed Handle Outside, Operating Handle Inside	1284		finish available for a \$20 List Price	
Dummy Pair	1285		upcharge per item.	

Handing Required

- Key codes may be specified. Fits standard door thickness of 1¾". Specify if thicker.
- Set includes plates, handles and cylinders (where applicable). Multi Point lock mechanism is not included.

Weiser®(WR5) Keyway

- Specify by adding "W" to the beginning of Product Code.
- No upcharge for cylinder substitution. Can be keyed into existing Weiser® system.





BRASS PLATES, MODERN STYLE	Product Code	Lever Style (LH/RH)	Finish	List Price
Sets with 1½" x 11" Plates		See Pages 10-13 for	Satin Brass (US4)	\$331
Keyed with American Cylinder (Schlage® Keyway standard, Weiser® Keyway optional, rekeyable)	12A1	Brass Lever Options.	Oil Rubbed Bronze (US10B) Polished Nickel - Lifetime (US14) Satin Nickel (US15)	
Non-Keyed Passage	12A2	Flat Black (US19) Flat Black (US19) Polished Chrome (US26) Unlacquered Brass (US3NL)*	Flat Black (US19) Polished Chrome (US26)	
Non-Keyed American Style Thumbturn Inside	12A3			
Non-Keyed Fixed Handle Outside, Operating Handle Inside	12A4			
Dummy Pair	12A5			
Sets with 2" x 10" Plates				
Keyed with American Cylinder (Schlage® Keyway standard, Weiser® Keyway optional, rekeyable)	12 B 1			
Non-Keyed Passage	12 B 2			
Non-Keyed American Style Thumbturn Inside	12 B 3	1	*Unlacquered Brass (US3NL)	
Non-Keyed Fixed Handle Outside, Operating Handle Inside	12 B 4	_	finish available for a \$20 List Price	
Dummy Pair	12 B 5		upcharge per item.	





STAINLESS STEEL PLATES, MODERN STYLE	Product Code	Lever Style (LH/RH)	Finish	List Price
Sets with 1½" x 11" Plates		See Pages 14-15 for	Brushed Stainless Steel (SS)	\$331
Keyed with American Cylinder (Schlage® Keyway standard, Weiser® Keyway optional, rekeyable)	12A1	Stainless Steel Lever Options.		
Non-Keyed Passage	12A2			
Non-Keyed American Style Thumbturn Inside	12A3			
Non-Keyed Fixed Handle Outside, Operating Handle Inside	12A4			
Dummy Pair	12A5			
Sets with 2" x 10" Plates				
Keyed with American Cylinder (Schlage® Keyway standard, Weiser® Keyway optional, rekeyable)	12 B 1			
Non-Keyed Passage	12 B 2			
Non-Keyed American Style Thumbturn Inside	12 B 3			
Non-Keyed Fixed Handle Outside, Operating Handle Inside	12 B 4			
Dummy Pair	12 B 5			

Handing Required

- Key codes may be specified. Fits standard door thickness of 1¾". Specify if thicker.
- $\bullet \ \, \text{Set includes plates, handles and cylinders (where applicable)}. \ Multi \ Point \ lock \ mechanism \ is \ not \ included. \\$

Weiser®(WR5) Keyway

- Specify by adding "W" to the beginning of Product Code.
- No upcharge for cylinder substitution. Can be keyed into existing Weiser® system.

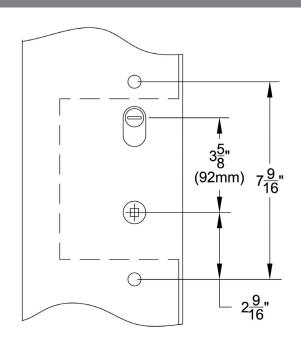
emtek.com 800.356.2741 33

DOOR CONFIGURATION #2

American Cylinder Hub Above Handle 35/8" Center-to-Center

ref. BiltBest®, G-U®, Hurd® (Energy Saver), Andersen®

Each Multi Point Lock Trim now includes the Spring Assist function which returns the lever to the neutral position and eliminates sagging handles.







SANDCAST BRONZE PLATES, ARCHED STYLE	Product Code	Lever Style (LH/RH)	Finish	List Price
Sets with 11/2" x 11" Plates		See Pages 14-15 for	Flat Black Bronze (FB)	\$369
Keyed with American Cylinder (Schlage® Keyway standard, Weiser® Keyway optional, rekeyable)	1211	Sandcast Bronze Lever Options.	Medium Bronze (MB) Tumbled White Bronze (TWB)	
Non-Keyed Passage	1212			
Non-Keyed American Style Thumbturn Inside	1213			
Non-Keyed Fixed Handle Outside, Operating Handle Inside	1214			
Dummy Pair	1215			
Sets with 2" x 10" Plates				
Keyed with American Cylinder (Schlage® Keyway standard, Weiser® Keyway optional, rekeyable)	1221			
Non-Keyed Passage	1222			
Non-Keyed American Style Thumbturn Inside	1223			
Non-Keyed Fixed Handle Outside, Operating Handle Inside	1224			
Dummy Pair	1225			

Handing Required

- Key codes may be specified. Fits standard door thickness of 1¾". Specify if thicker.
- Set includes plates, handles and cylinders (where applicable). Multi Point lock mechanism is not included.

Weiser®(WR5) Keyway

- Specify by adding "W" to the beginning of Product Code.
- No upcharge for cylinder substitution. Can be keyed into existing Weiser® system.





SANDCAST BRONZE PLATES, RECTANGULAR STYLE	Product Code	Lever Style (LH/RH)	Finish	List Price
Sets with 11/2" x 11" Plates		See Pages 14-15 for	Flat Black Bronze (FB)	\$369
Keyed with American Cylinder (Schlage® Keyway standard, Weiser® Keyway optional, rekeyable)	1251	Sandcast Bronze Lever Options.	Medium Bronze (MB) Tumbled White Bronze (TWB)	
Non-Keyed Passage	1252			
Non-Keyed American Style Thumbturn Inside	1253			
Non-Keyed Fixed Handle Outside, Operating Handle Inside	1254			
Dummy Pair	1255			
Sets with 2" x 10" Plates				
Keyed with American Cylinder (Schlage® Keyway standard, Weiser® Keyway optional, rekeyable)	1261			
Non-Keyed Passage	1262			
Non-Keyed American Style Thumbturn Inside	1263			
Non-Keyed Fixed Handle Outside, Operating Handle Inside	1264			
Dummy Pair	1265			





TUSCANY BRONZE PLATES, TUSCANY STYLE	Product Code	Lever Style (LH/RH)	Finish	List Price
Sets with 1½" x 11%" Plates		See Pages 14-15 for	Flat Black Bronze (FB)	\$369
Keyed with American Cylinder (Schlage® Keyway standard, Weiser® Keyway optional, rekeyable)	1231	Tuscany Bronze Lever Options.	Medium Bronze (MB)	
Non-Keyed Passage	1232			
Non-Keyed American Style Thumbturn Inside	1233			
Non-Keyed Fixed Handle Outside, Operating Handle Inside	1234			
Dummy Pair	1235			
Sets with 2" x 101/2" Plates				
Keyed with American Cylinder (Schlage® Keyway standard, Weiser® Keyway optional, rekeyable)	1241			
Non-Keyed Passage	1242			
Non-Keyed American Style Thumbturn Inside	1243			
Non-Keyed Fixed Handle Outside, Operating Handle Inside	1244			
Dummy Pair	1245			

Handing Required


- Key codes may be specified. Fits standard door thickness of 1¾". Specify if thicker.
- $\bullet \ \, \text{Set includes plates, handles and cylinders (where applicable)}. \ Multi \ Point \ lock \ mechanism \ is \ not \ included. \\$

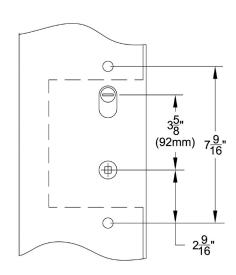
Weiser®(WR5) Keyway

- Specify by adding "W" to the beginning of Product Code.
- No upcharge for cylinder substitution. Can be keyed into existing Weiser® system.

emtek.com 800.356.2741 35

Door Configuration #2 American Cylinder Above Handle 3 %" Center-to-Center





Keyed Plates with American Cylinder Includes non-keyed thumbturn inside

Standard Door Thickness:	from	1%" to	1¾″

- · Single cylinder tailpiece
- 3 ¾" Steel spindle • 1 1/2" Rosette screws

Extended Door Thickness: Over 134" to 2"

- · Long single cylinder tailpiece
- 3 ¾" Steel spindle
- 2" Rosette screws

Extended Door Thickness: Over 2" to 23/4"

- Long single cylinder tailpiece for 2 1/8" 2 1/2" thick door
- Extra long single cylinder tailpiece for 2 %" 2 34" thick door
- 4 1/2" Steel spindle
- 2" Rosette screws for 2 1/8" 2 1/4" thick door
- 2 1/2" Rosette screws for 2 3/8" 2 3/4" thick door

Extended Door Thickness: Over 23/4" to 31/4"

- · Extra long single cylinder tailpiece
- 5" Steel spindle
- 3" Rosette screws

Non-Keyed Plates Includes non-keyed passage, fixed handle out/operating handle in, and dummy (uses screws only)

Standard Door Thickness: from 15%" to 134"

- Thumbturn tailpiece
- 3 ¾" Steel spindle • 2" Half spindle for fixed handle out/operating handle in
- 1 1/2" Rosette screws

Extended Door Thickness: Over 134" to 2"

- Thumbturn tailpiece
- 3 ¾" Steel spindle
- 2" Half spindle for fixed handle out/operating handle in
- 2" Rosette screws

Extended Door Thickness: Over 2" to 23/4"

- Long Thumbturn tailpiece for 2 1/8" 2 1/2" thick door
- Extra long thumbturn tailpiece for 2 %" 2 ¾" thick door
- 4 1/2" Steel spindle
- 2" Half spindle for fixed handle out/operating handle in
- 2" Rosette screws for 2 1/8" 2 1/4" thick door
- 2 1/2" Rosette screws for 2 3/8" 2 3/4" thick door

Extended Door Thickness: Over 234" to 314"

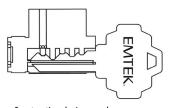
- Extra long thumbturn tailpiece
- 5" Steel spindle
- 2 1/2" Half spindle for fixed handle out/operating handle in
- 3" Rosette screws

Charge for Re-Keying - \$3 (NET) per cylinder

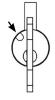
- Keying to Code
- Order by indicating "Key Code XXXXX" next to applicable locks
- Keying Alike
- Order by indicating "Keyed Alike" next to applicable locks if only one keyed alike group is wanted
- If ordering multiple groups (houses) indicate "**Keyed Alike House** #_" next to applicable locks

Charge for Construction Keying - \$4 (NET) per cylinder

- Locks that are both construction keyed and keyed alike in a house group will be charged a total of \$7 (NET) per cylinder
- · Lost ball system
- · Last four pin locations drilled for lost ball application
- · Master key pins used for code variability
- Construction keys and owner keys sent separately
- Order by indicating "Construction Keyed, House # " next to applicable locks



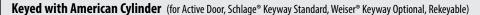
Construction devices used on one or more of last four positions



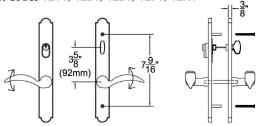
Dimples drilled in plug in this position

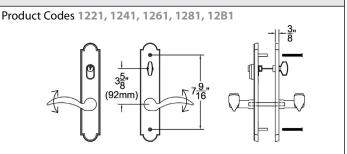
Set includes plates, handles and cylinders (where applicable). Multi Point lock mechanism is not included.

BiltBest®, G-U®, Hurd® (Energy Saver), Andersen®



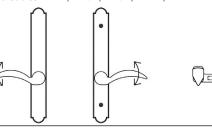
Product Codes 1211, 1231, 1251, 1271, 12A1

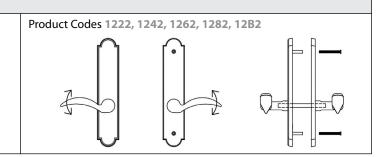




Non-Keyed, Passage (for Semi-Active Door)

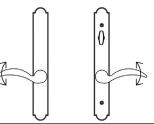
Product Codes 1212, 1232, 1252, 1272, 12A2

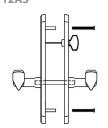


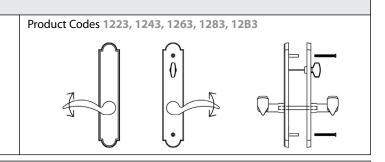


Non-Keyed, American Style Thumbturn Inside (for Active Door)

Product Codes 1213, 1233, 1253, 1273, 12A3

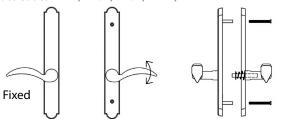


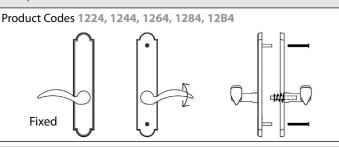




Non-Keyed, Fixed Handle Outside, Operating Handle Inside (for Semi-Active Door)

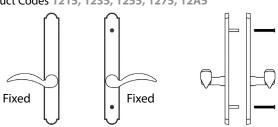
Product Codes 1214, 1234, 1254, 1274, 12A4

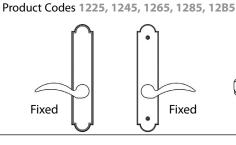


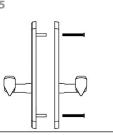


Dummy Pair (for Non-Active Door)

Product Codes 1215, 1235, 1255, 1275, 12A5







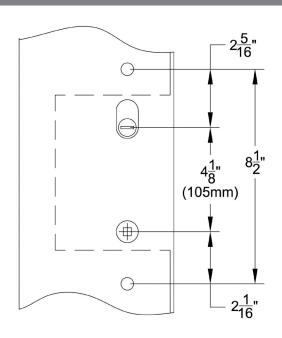
emtek.com 800.356.2741

DOOR CONFIGURATION#3

American Cylinder Hub Above Handle 41/8" Center-to-Center

ref. Andersen®

Each Multi Point Lock Trim now includes the Spring Assist function which returns the lever to the neutral position and eliminates sagging handles.







BRASS PLATES, CONCORD STYLE	Product Code	Lever Style (LH/RH)	Finish	List Price
Sets with 1½" x 11" Plates		See Pages 10-13 for	Polished Brass - Lifetime (US3)	\$331
Keyed with American Cylinder (Schlage® Keyway standard, Weiser® Keyway optional, Rekeyable)	1371	Brass Lever Options.	French Antique (US7) Oil Rubbed Bronze (US10B) Polished Nickel - Lifetime (US14)	
Non-Keyed Passage	1372		Satin Nickel (US15)	
Non-Keyed American Style Thumbturn Inside	1373		Pewter (US15A)	
Non-Keyed Fixed Handle Outside, Operating Handle Inside	1374		Flat Black (US19) Polished Chrome (US26)	
Dummy Pair	1375		Unlacquered Brass (US3NL)*	
Sets with 2" x 101/2" Plates	1373		,	
Keyed with American Cylinder (Schlage® Keyway standard, Weiser® Keyway optional, Rekeyable)	1381			
Non-Keyed Passage	1382			
Non-Keyed American Style Thumbturn Inside	1383		*Unlacquered Brass (US3NL)	
Non-Keyed Fixed Handle Outside, Operating Handle Inside	1384		finish available for a \$20 List Price	
Dummy Pair	1385		upcharge per item.	

Handing Required

- Key codes may be specified. Fits standard door thickness of 1¾". Specify if thicker.
- Set includes plates, handles and cylinders (where applicable). Multi Point lock mechanism is not included.

- Specify by adding "W" to the beginning of Product Code.
- No upcharge for cylinder substitution. Can be keyed into existing Weiser® system.





BRASS PLATES, MODERN STYLE	Product Code	Lever Style (LH/RH)	Finish	List Price
Sets with 1½" x 11" Plates		See Pages 10-13 for	Satin Brass (US4)	\$331
Keyed with American Cylinder (Schlage® Keyway standard, Weiser® Keyway optional, Rekeyable)	13A1	Brass Lever Options.	Oil Rubbed Bronze (US10B) Polished Nickel - Lifetime (US14) Satin Nickel (US15)	
Non-Keyed Passage	13A2	-	Flat Black (US19)	
Non-Keyed American Style Thumbturn Inside	13A3		Polished Chrome (US26)	
Non-Keyed Fixed Handle Outside, Operating Handle Inside	13A4		Unlacquered Brass (US3NL)*	
Dummy Pair	13A5]		
Sets with 2" x 10" Plates	13 B 1			
Keyed with American Cylinder (Schlage® Keyway standard, Weiser® Keyway optional, Rekeyable)				
Non-Keyed Passage	13 B 2			
Non-Keyed American Style Thumbturn Inside	13 B 3	-	*Unlacquered Brass (US3NL)	
Non-Keyed Fixed Handle Outside, Operating Handle Inside	13 B 4	1	finish available for a \$20 List Price	
Dummy Pair	13 B 5	-	upcharge per item.	





STAINLESS STEEL PLATES, MODERN STYLE	Product Code	Lever Style (LH/RH)	Finish	List Price
Sets with 1½" x 11" Plates		See Pages 14-15 for	Brushed Stainless Steel (SS)	\$331
Keyed with American Cylinder (Schlage® Keyway standard, Weiser® Keyway optional, Rekeyable)	13A1	Stainless Steel Lever Options.		
Non-Keyed Passage	13A2			
Non-Keyed American Style Thumbturn Inside	13A3			
Non-Keyed Fixed Handle Outside, Operating Handle Inside	13A4	-		
Dummy Pair	13A5			
Sets with 2" x 10" Plates				
Keyed with American Cylinder (Schlage® Keyway standard, Weiser® Keyway optional, Rekeyable)	13 B 1			
Non-Keyed Passage	13 B 2			
Non-Keyed American Style Thumbturn Inside	13 B 3			
Non-Keyed Fixed Handle Outside, Operating Handle Inside	13 B 4			
Dummy Pair	13 B 5			

Handing Required

- Key codes may be specified. Fits standard door thickness of 1¾". Specify if thicker.
- Set includes plates, handles and cylinders (where applicable). Multi Point lock mechanism is not included.

Weiser®(WR5) Keyway

- Specify by adding "W" to the beginning of Product Code.
- No upcharge for cylinder substitution. Can be keyed into existing Weiser® system.

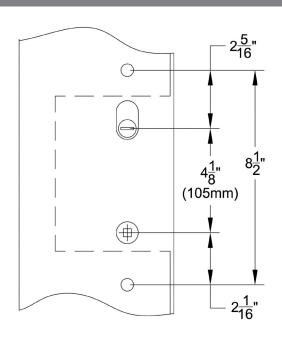
emtek.com 800.356.2741

DOOR CONFIGURATION#3

American Cylinder Hub Above Handle 41/8" Center-to-Center

ref. Andersen®

Each Multi Point Lock Trim now includes the Spring Assist function which returns the lever to the neutral position and eliminates sagging handles.







SANDCAST BRONZE PLATES, ARCHED STYLE	Product Code	Lever Style (LH/RH)	Finish	List Price
Sets with 11/2" x 11" Plates		See Pages 14-15 for	Flat Black Bronze (FB)	\$369
Keyed with American Cylinder (Schlage® Keyway standard, Weiser® Keyway optional, Rekeyable)	1311	Sandcast Bronze Lever Options.	Medium Bronze (MB) Tumbled White Bronze (TWB)	
Non-Keyed Passage	1312			
Non-Keyed American Style Thumbturn Inside	1313			
Non-Keyed Fixed Handle Outside, Operating Handle Inside	1314			
Dummy Pair	1315			
Sets with 2" x 10" Plates				
Keyed with American Cylinder (Schlage® Keyway standard, Weiser® Keyway optional, Rekeyable)	1321			
Non-Keyed Passage	1322			
Non-Keyed American Style Thumbturn Inside	1323			
Non-Keyed Fixed Handle Outside, Operating Handle Inside	1324			
Dummy Pair	1325			

Handing Required

- Key codes may be specified. Fits standard door thickness of 1¾". Specify if thicker.
- Set includes plates, handles and cylinders (where applicable). Multi Point lock mechanism is not included.

- Specify by adding "W" to the beginning of Product Code.
- No upcharge for cylinder substitution. Can be keyed into existing Weiser® system.





SANDCAST BRONZE PLATES, RECTANGULAR STYLE	Product Code	Lever Style (LH/RH)	Finish	List Price
Sets with 1½" x 11" Plates		See Pages 14-15 for	Flat Black Bronze (FB)	\$369
Keyed with American Cylinder (Schlage® Keyway standard, Weiser® Keyway optional, Rekeyable)	1351	Sandcast Bronze Lever Options.	Medium Bronze (MB) Tumbled White Bronze (TWB)	
Non-Keyed Passage	1352			
Non-Keyed American Style Thumbturn Inside	1353			
Non-Keyed Fixed Handle Outside, Operating Handle Inside	1354			
Dummy Pair	1355			
Sets with 2" x 10" Plates				
Keyed with American Cylinder (Schlage® Keyway standard, Weiser® Keyway optional, Rekeyable)	1361			
Non-Keyed Passage	1362			
Non-Keyed American Style Thumbturn Inside	1363			
Non-Keyed Fixed Handle Outside, Operating Handle Inside	1364			
Dummy Pair	1365			





TUSCANY BRONZE PLATES, TUSCANY STYLE	Product Code	Lever Style (LH/RH)	Finish	List Price
Sets with 1½" x 11½" Plates		See Pages 14-15 for	Flat Black Bronze (FB)	\$369
Keyed with American Cylinder (Schlage® Keyway standard, Weiser® Keyway optional, Rekeyable)	1331	Tuscany Bronze Lever Options.	Medium Bronze (MB)	
Non-Keyed Passage	1332			
Non-Keyed American Style Thumbturn Inside	1333			
Non-Keyed Fixed Handle Outside, Operating Handle Inside	1334			
Dummy Pair	1335			
Sets with 2" x 10½" Plates				
Keyed with American Cylinder (Schlage® Keyway standard, Weiser® Keyway optional, Rekeyable)	1341			
Non-Keyed Passage	1342			
Non-Keyed American Style Thumbturn Inside	1343			
Non-Keyed Fixed Handle Outside, Operating Handle Inside	1344			
Dummy Pair	1345			

Handing Required

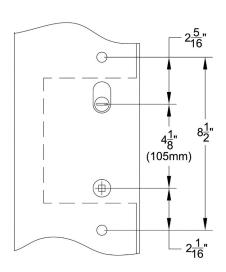
- Key codes may be specified. Fits standard door thickness of 1¾". Specify if thicker.
- $\bullet \ \, \text{Set includes plates, handles and cylinders (where applicable)}. \ \, \text{Multi Point lock mechanism is not included.}$

Weiser®(WR5) Keyway

- Specify by adding "W" to the beginning of Product Code.
- \bullet No upcharge for cylinder substitution. Can be keyed into existing Weiser $\!\!\!^{\circ}$ system.

Door Configuration #3 American Cylinder Above Handle 4 1/8" Center-to-Center





Keyed Plates with American Cylinder Includes non-keyed thumbturn inside

Standard Door Thickness: from 15/8" to 13/4"

- Configuration 3 cylinder tailpiece
- 3 ¾" Steel spindle
- 1 1/2" Rosette screws

Extended Door Thickness: Over 13/4" to 2"

- Configuration 3 cylinder tailpiece
- 3 34" Steel spindle
- 2" Rosette screws

Extended Door Thickness: Over 2" to 23/4"

- · Configuration 3 cylinder tailpiece
- 4 1/2" Steel spindle
- 2" Rosette screws for 2 1/8" 2 1/4" thick door
- 2 1/2" Rosette screws for 2 3/8" 2 3/4" thick door

Extended Door Thickness: Over 2¾" to 3¼"

- Configuration 3 cylinder tailpiece
- 5" Steel spindle
- 3" Rosette screws

Non-Keyed Plates Includes non-keyed passage, fixed handle out/operating handle in, and dummy (uses screws only)

Standard Door Thickness: from 15/8" to 13/4"

- Configuration 3 thumbturn tailpiece
- 3 ¾" Steel spindle
- 2" Half spindle for fixed handle out/operating handle in
- 1 1/2" Rosette screws

Extended Door Thickness: Over 134" to 2"

- Configuration 3 thumbturn tailpiece
- 3 ¾" Steel spindle
- 2" Half spindle for fixed handle out/operating handle in
- 2" Rosette screws

Extended Door Thickness: Over 2" to 23/4"

- Configuration 3 thumbturn tailpiece
- 4 1/2" Steel spindle
- 2" Half spindle for fixed handle out/operating handle in
- + 2" Rosette screws for 2 $1\!\!/\!\!\!\!/ "$ 2 $1\!\!/\!\!\!\!/ "$ thick door
- 2 ½" Rosette screws for 2 ¾" 2 ¾" thick door

Extended Door Thickness: Over 23/4" to 31/4"

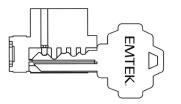
- Configuration 3 thumbturn tailpiece
- 5" Steel spindle
- 2 ½" Half spindle for fixed handle out/operating handle in
- 3" Rosette screws

Charge for Re-Keying - \$3 (NET) per cylinder

- Keying to Code
- Order by indicating "Key Code XXXXX" next to applicable locks
- Keying Alike
- Order by indicating "**Keyed Alike**" next to applicable locks if only one keyed alike group is wanted
- If ordering multiple groups (houses) indicate "**Keyed Alike House** # "next to applicable locks

Charge for Construction Keying - \$4 (NET) per cylinder

- · Locks that are both construction keyed and keyed alike in a house group will be charged a total of \$7 (NET) per cylinder
- Lost ball system
- Last four pin locations drilled for lost ball application
- · Master key pins used for code variability
- Construction keys and owner keys sent separately
- Order by indicating "Construction Keyed, House #_" next to applicable locks



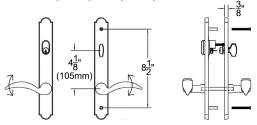
Construction devices used on one or more of last four positions



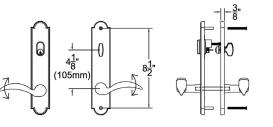
Dimples drilled in plug in this position

Keyed with American Cylinder (for Active Door, Schlage® Keyway Standard, Weiser® Keyway Optional, Rekeyable)

Product Codes 1311, 1331, 1351, 1371, 13A1

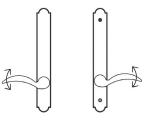


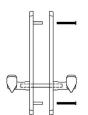
Product Codes 1321, 1341, 1361, 1381, 13B1



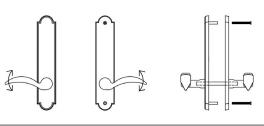
Non-Keyed, Passage (for Semi-Active Door)

Product Codes 1312, 1332, 1352, 1372, 13A2



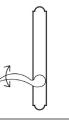


Product Codes 1322, 1342, 1362, 1382, 13B2

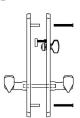


Non-Keyed, American Style Thumbturn Inside (for Active Door)

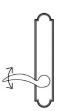
Product Codes 1313, 1333, 1353, 1373, 13A3

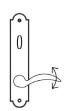


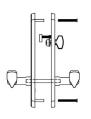




Product Codes 1323, 1343, 1363, 1383, 13B3

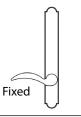


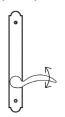


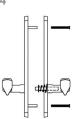


Non-Keyed, Fixed Handle Outside, Operating Handle Inside (for Semi-Active Door)

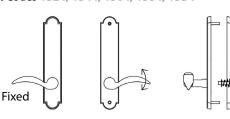
Product Codes 1314, 1334, 1354, 1374, 13A4





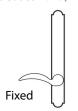


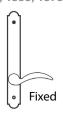
Product Codes 1324, 1344, 1364, 1384, 13B4

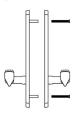


Dummy Pair (for Non-Active Door)

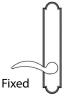
Product Codes 1315, 1335, 1355, 1375, 13A5

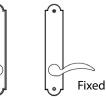


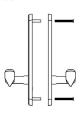




Product Codes 1325, 1345, 1365, 1385, 13B5







43

emtek.com 800.356.2741

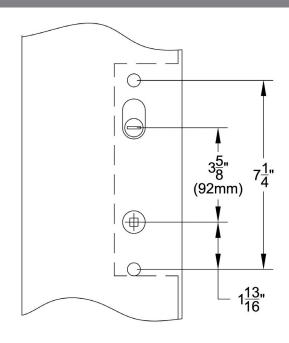
DOOR CONFIGURATION #4

American Cylinder Hub Above Handle 35/8" Center-to-Center

ref. Ashland®, G-U®, Caradco®, JELD-WEN®
Jeldwen® Custom Collection (formerly Pozzi®)
Marvin®, PGT®, Premium Collection (formerly Norco®)
Weathershield®

Each Multi Point Lock Trim now includes the Spring Assist function which returns the lever to the neutral position and eliminates sagging handles.

See Configuration #1 for Marvin Integrity® Doors







BRASS PLATES, CONCORD STYLE	Product Code	Lever Style (LH/RH)	Finish	List Price
Sets with 1½" x 11" Plates		See Pages 10-13 for	Polished Brass - Lifetime (US3)	\$331
Keyed with American Cylinder (Schlage® Keyway standard, Weiser® Keyway optional, Rekeyable)	1471	Brass Lever Options.	French Antique (US7) Oil Rubbed Bronze (US10B) Polished Nickel - Lifetime (US14)	
Non-Keyed Passage	1472		Satin Nickel (US15)	
Non-Keyed American Style Thumbturn Inside	1473		Pewter (US15A)	
Non-Keyed Fixed Handle Outside, Operating Handle Inside	1474		Flat Black (US19) Polished Chrome (US26) Unlacquered Brass (US3NL)*	
Dummy Pair	1475			
Sets with 2" x 10½" Plates				
Keyed with American Cylinder (Schlage® Keyway standard, Weiser® Keyway optional, Rekeyable)	1481	*Unlacquered Brass (US3NL) finish available for a \$20 List Price upcharge per item.		
Non-Keyed Passage	1482		VII 1 12 (USANI)	l
Non-Keyed American Style Thumbturn Inside	1483			
Non-Keyed Fixed Handle Outside, Operating Handle Inside	1484			
Dummy Pair	1485			

Handing Required

- Key codes may be specified. Fits standard door thickness of 1¾". Specify if thicker.
- Set includes plates, handles and cylinders (where applicable). Multi Point lock mechanism is not included.

- Specify by adding "W" to the beginning of Product Code.
- No upcharge for cylinder substitution. Can be keyed into existing Weiser® system.





BRASS PLATES, MODERN STYLE	Product Code	Lever Style (LH/RH)	Finish	List Price
Sets with 1½" x 11" Plates		See Pages 10-13 for	Satin Brass (US4)	\$331
Keyed with American Cylinder	14A1	Brass Lever Options.	Oil Rubbed Bronze (US10B) Polished Nickel - Lifetime (US14)	
(Schlage® Keyway standard, Weiser® Keyway optional, Rekeyable)			Satin Nickel (US15)	
Non-Keyed Passage	14A2	- P	Flat Black (US19)	
Non-Keyed American Style Thumbturn Inside	14A3		Polished Chrome (US26)	
Non-Keyed Fixed Handle Outside, Operating Handle Inside	14A4		Unlacquered Brass (US3NL)*	
Dummy Pair	14A5			
Sets with 2" x 10" Plates				
Keyed with American Cylinder	14 B 1			
(Schlage® Keyway standard, Weiser® Keyway optional, Rekeyable)				
Non-Keyed Passage	14 B 2	-		
Non-Keyed American Style Thumbturn Inside	14 B 3		*Unlacquered Brass (US3NL)	
Non-Keyed Fixed Handle Outside, Operating Handle Inside	14 B 4		finish available for a \$20 List Price	
Dummy Pair	14 B 5		upcharge per item.	





STAINLESS STEEL PLATES, MODERN STYLE	Product Code	Lever Style (LH/RH)	Finish	List Price
Sets with 1½" x 11" Plates		See Pages 14-15 for	Brushed Stainless Steel (SS)	\$331
Keyed with American Cylinder (Schlage® Keyway standard, Weiser® Keyway optional, Rekeyable)	14A1	Stainless Steel Lever Options.		
Non-Keyed Passage	14A2			
Non-Keyed American Style Thumbturn Inside	14A3			
Non-Keyed Fixed Handle Outside, Operating Handle Inside	14A4			
Dummy Pair	14A5	1		
Sets with 2" x 10" Plates				
Keyed with American Cylinder (Schlage® Keyway standard, Weiser® Keyway optional, Rekeyable)	14 B 1			
Non-Keyed Passage	14 B 2			
Non-Keyed American Style Thumbturn Inside	14 B 3	•		
Non-Keyed Fixed Handle Outside, Operating Handle Inside	14 B 4			
Dummy Pair	14 B 5			

Handing Required

- Key codes may be specified. Fits standard door thickness of 1¾". Specify if thicker.
- Set includes plates, handles and cylinders (where applicable). Multi Point lock mechanism is not included.

Weiser®(WR5) Keyway

- Specify by adding "W" to the beginning of Product Code.
- No upcharge for cylinder substitution. Can be keyed into existing Weiser® system.

DOOR CONFIGURATION

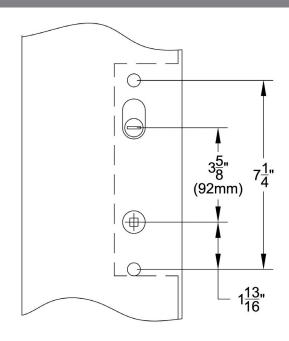
#4

American Cylinder Hub Above Handle 35/8" Center-to-Center

ref. Ashland®, G-U®, Caradco®, JELD-WEN®
Jeldwen® Custom Collection (formerly Pozzi®)
Marvin®, PGT®, Premium Collection (formerly Norco®)
Weathershield®

Each Multi Point Lock Trim now includes the Spring Assist function which returns the lever to the neutral position and eliminates sagging handles.

See Configuration #1 for Marvin Integrity® Doors







SANDCAST BRONZE PLATES, ARCHED STYLE	Product Code	Lever Style (LH/RH)	Finish	List Price
Sets with 1½" x 11" Plates		See Pages 14-15 for	Flat Black Bronze (FB)	\$369
Keyed with American Cylinder (Schlage® Keyway standard, Weiser® Keyway optional, Rekeyable)	1411	Sandcast Bronze Lever Options.	Medium Bronze (MB) Tumbled White Bronze (TWB)	
Non-Keyed Passage	1412			
Non-Keyed American Style Thumbturn Inside	1413			
Non-Keyed Fixed Handle Outside, Operating Handle Inside	1414			
Dummy Pair	1415			
Sets with 2" x 10" Plates				
Keyed with American Cylinder (Schlage® Keyway standard, Weiser® Keyway optional, Rekeyable)	1421			
Non-Keyed Passage	1422			
Non-Keyed American Style Thumbturn Inside	1423			
Non-Keyed Fixed Handle Outside, Operating Handle Inside	1424			
Dummy Pair	1425			

Handing Required

- Key codes may be specified. Fits standard door thickness of 1¾". Specify if thicker.
- Set includes plates, handles and cylinders (where applicable). Multi Point lock mechanism is not included.

- Specify by adding "W" to the beginning of Product Code.
- No upcharge for cylinder substitution. Can be keyed into existing Weiser® system.





SANDCAST BRONZE PLATES, RECTANGULAR STYLE	Product Code	Lever Style (LH/RH)	Finish	List Price
Sets with 1½" x 11" Plates		See Pages 14-15 for	Flat Black Bronze (FB)	\$369
Keyed with American Cylinder (Schlage® Keyway standard, Weiser® Keyway optional, Rekeyable)	1451	Sandcast Bronze Lever Options.	Medium Bronze (MB) Tumbled White Bronze (TWB)	
Non-Keyed Passage	1452			
Non-Keyed American Style Thumbturn Inside	1453			
Non-Keyed Fixed Handle Outside, Operating Handle Inside	1454			
Dummy Pair	1455			
Sets with 2" x 10" Plates				
Keyed with American Cylinder (Schlage® Keyway standard, Weiser® Keyway optional, Rekeyable)	1461			
Non-Keyed Passage	1462			
Non-Keyed American Style Thumbturn Inside	1463			
Non-Keyed Fixed Handle Outside, Operating Handle Inside	1464			
Dummy Pair	1465			





TUSCANY BRONZE PLATES, TUSCANY STYLE	Product Code	Lever Style (LH/RH)	Finish	List Price
Sets with 1½" x 11½" Plates		See Pages 14-15 for	Flat Black Bronze (FB)	\$369
Keyed with American Cylinder (Schlage® Keyway standard, Weiser® Keyway optional, Rekeyable)	1431	Tuscany Bronze Lever Options.	Medium Bronze (MB)	
Non-Keyed Passage	1432			
Non-Keyed American Style Thumbturn Inside	1433			
Non-Keyed Fixed Handle Outside, Operating Handle Inside	1434			
Dummy Pair	1435			
Sets with 2" x 10½" Plates				
Keyed with American Cylinder (Schlage® Keyway standard, Weiser® Keyway optional, Rekeyable)	1441			
Non-Keyed Passage	1442			
Non-Keyed American Style Thumbturn Inside	1443			
Non-Keyed Fixed Handle Outside, Operating Handle Inside	1444			
Dummy Pair	1445			

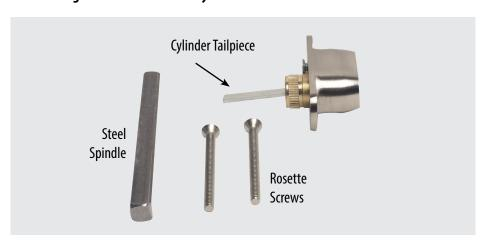
Handing Required

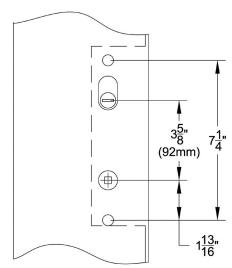
- Key codes may be specified. Fits standard door thickness of 1¾". Specify if thicker.
- $\bullet \ \, \text{Set includes plates, handles and cylinders (where applicable)}. \ \, \text{Multi Point lock mechanism is not included}. \\$

Weiser®(WR5) Keyway

- Specify by adding "W" to the beginning of Product Code.
- No upcharge for cylinder substitution. Can be keyed into existing Weiser® system.

Door Configuration #4 American Cylinder Above Handle 3 %" Center-to-Center





Keyed Plates with American Cylinder Includes non-keyed thumbturn inside

Standard Door Thickness: from 15%" to 134"

- Single cylinder tailpiece
- 3 34" Steel spindle
- 2" Rosette screws

Extended Door Thickness: Over 134" to 2"

- · Long single cylinder tailpiece
- 3 34" Steel spindle
- 2" Rosette screws for 1 %" thick door
- 2 1/2" Rosette screws for 2" thick door

Extended Door Thickness: Over 2" to 23/4"

- Long single cylinder tailpiece for 2 1/8" 2 1/2" thick door
- Extra long single cylinder tailpiece for 2 %" 2 ¾" thick door
- 4 1/2" Steel spindle
- 2 1/2" Rosette screws for 2 1/8" 2 3/8" thick door
- 3" Rosette screws for 2 1/2" 2 3/4" thick door

Extended Door Thickness: Over 23/4" to 31/4"

- Extra long single cylinder tailpiece
- 5" Steel spindle
- 3" Rosette screws for 2 %" thick door
- 3 1/2" Rosette screws for 3" 3 1/4" thick door

Non-Keyed Plates Includes non-keyed passage, fixed handle out/operating handle in, and dummy (uses screws only)

Standard Door Thickness: from 15%" to 134"

- Thumbturn tailpiece
- 3 ¾" Steel spindle
- 2" Half spindle for fixed handle out/operating handle in
- 2" Rosette screws

Extended Door Thickness: Over 134" to 2"

- Thumbturn tailpiece
- 3 ¾" Steel spindle • 2" Half spindle for fixed handle out/operating
- handle in • 2" Rosette screws for 1 %" thick door
- 2 1/2" Rosette screws for 2" thick door

Extended Door Thickness: Over 2" to 23/4"

- Long Thumbturn tailpiece for 2 1/8" 2 1/2" thick door
- Extra long thumbturn tailpiece for 2 1/8" 2 1/4" thick door
- 4 1/2" Steel spindle
- 2" Half spindle for fixed handle out/operating handle in
- 2 1/2" Rosette screws for 2 1/8" 2 3/8" thick door
- 3" Rosette screws for 2 1/2" 2 3/4" thick door

Extended Door Thickness: Over 234" to 314"

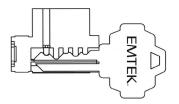
- · Extra long thumbturn tailpiece
- 5" Steel spindle
- 2 1/2" Half spindle for fixed handle out/operating handle in
- 3" Rosette screws for 2 %" thick door
- 3 1/2" Rosette screws for 3" 3 1/4" thick door

Charge for Re-Keying - \$3 (NET) per cylinder

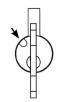
- Keying to Code
- Order by indicating "Key Code XXXXX" next to applicable locks
- Order by indicating "Keyed Alike" next to applicable locks if only one keyed alike group is wanted
- If ordering multiple groups (houses) indicate "Keyed Alike House #_" next to applicable locks

Charge for Construction Keying - \$4 (NET) per cylinder

- Locks that are both construction keyed and keyed alike in a house group will be charged a total of \$7 (NET) per cylinder
- Lost ball system
- · Last four pin locations drilled for lost ball application
- · Master key pins used for code variability
- Construction keys and owner keys sent separately
- Order by indicating "Construction Keyed, House # " next to applicable locks



Construction devices used on one or more of last four positions



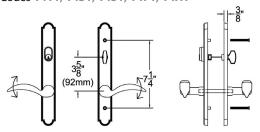
Dimples drilled in plug in this position

Set includes plates, handles and cylinders (where applicable). Multi Point lock mechanism is not included.

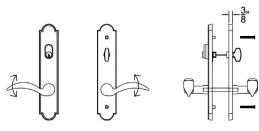
Ashland®, G-U®, Caradco®, JELD-WEN®, Jeldwen® Custom Collection (formerly Pozzi®), Marvin®, PGT®, Premium Collection (formerly Norco®), Weathershield®

Keyed with American Cylinder (for Active Door, Schlage® Keyway Standard, Weiser® Keyway Optional, Rekeyable)

Product Codes 1411, 1431, 1451, 1471, 14A1

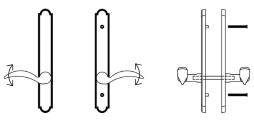


Product Codes 1421, 1441, 1461, 1481, 14B1

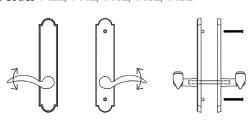


Non-Keyed, Passage (for Semi-Active Door)

Product Codes 1412, 1432, 1452, 1472, 14A2

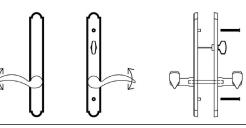


Product Codes 1422, 1442, 1462, 1482, 14B2

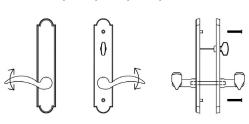


Non-Keyed, American Style Thumbturn Inside (for Active Door)

Product Codes 1413, 1433, 1453, 1473, 14A3

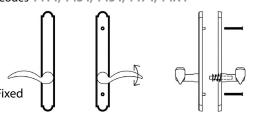


Product Codes 1423, 1443, 1463, 1483, 14B3

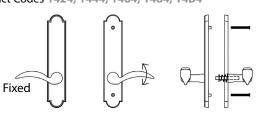


Non-Keyed, Fixed Handle Outside, Operating Handle Inside (for Semi-Active Door)

Product Codes 1414, 1434, 1454, 1474, 14A4

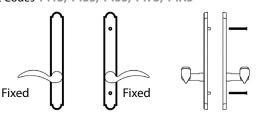


Product Codes 1424, 1444, 1464, 1484, 14B4

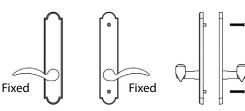


Dummy Pair (for Non-Active Door)

Product Codes 1415, 1435, 1455, 1475, 14A5



Product Codes 1425, 1445, 1465, 1485, 14B5

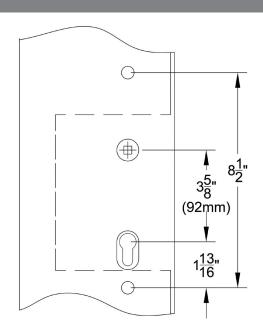


DOOR CONFIGURATION #5

Euro Profile Cylinder Below Handle 35/8" Center-to-Center

ref. Crestline®, Hoppe®, Hurd®, KFV®, Kolbe & Kolbe® Lincoln®, Loewen®, Oknoplast®, Paddock Lockmaster™, Peachtree®, Semco®, Sierra Pacific®, Signature®, Simpson® Therma-Tru®, Vetter®, Willmar®, Windsor® Weathershield®

Each Multi Point Lock Trim now includes the Spring Assist function which returns the lever to the neutral position and eliminates sagging handles.







BRASS PLATES, CONCORD STYLE	Product Code	Lever Style (LH/RH)	Finish	List Price
Sets with 1½" x 11" Plates		See Pages 10-13 for	Polished Brass - Lifetime (US3)	\$331
Keyed with Euro Profile Cylinder (Schlage® Keyway standard, Rekeyable)	1571	Brass Lever Options.	French Antique (US7) Oil Rubbed Bronze (US10B) Polished Nickel - Lifetime (US14)	
Non-Keyed Passage	1572		Satin Nickel (US15)	
Non-Keyed Euro Profile Thumbturn Inside	1573		Pewter (US15A) Flat Black (US19) Polished Chrome (US26) Unlacquered Brass (US3NL)*	
Non-Keyed Fixed Handle Outside, Operating Handle Inside	1574	_		
Dummy Pair	1575			
Sets with 2" x 10½" Plates				
Keyed with Euro Profile Cylinder (Schlage® Keyway standard, Rekeyable)	1581	-		
Non-Keyed Passage	1582		*!!-! ! D /!!C2N! \	
Non-Keyed Euro Profile Thumbturn Inside	1583		*Unlacquered Brass (US3NL) finish available for a \$20 List Price	
Non-Keyed Fixed Handle Outside, Operating Handle Inside	1584		upcharge per item.	
Dummy Pair	1585		upenarge per trent.	

Handing Required

- Key codes may be specified. Fits standard door thickness of 1¾". Specify if thicker.
- Set includes plates, handles and cylinders (where applicable). Multi Point lock mechanism is not included.

Weiser® keyway & Construction Key NOT available for Euro cylinder.

DOOR CONFIGURATION #5





Product Code	Lever Style (LH/RH)	Finish	List Price
	See Pages 10-13 for	Satin Brass (US4)	\$331
15A1	Brass Lever Options.	Polished Nickel - Lifetime (US14) Satin Nickel (US15)	
15A2		Flat Black (US19)	
15A3		Polished Chrome (US26) Unlacquered Brass (US3NL)*	
15A4			
15A5			
15 B 1			
15 B 2			
15 B 3	1		
15 B 4	1	finish available for a \$20 List Price upcharge per item.	
	15A1 15A2 15A3 15A4 15A5 15B1 15B2 15B3	See Pages 10-13 for Brass Lever Options.	See Pages 10-13 for Brass Lever Options. Satin Brass (US4) Oil Rubbed Bronze (US10B) Polished Nickel - Lifetime (US14) Satin Nickel (US15) Flat Black (US19) Polished Chrome (US26) Unlacquered Brass (US3NL)* 15B1 *Unlacquered Brass (US3NL) finish available for a \$20 List Price





STAINLESS STEEL PLATES, MODERN STYLE	Product Code	Lever Style (LH/RH)	Finish	List Price
Sets with 1½" x 11" Plates		See Pages 14-15 for	Brushed Stainless Steel (SS)	\$331
Keyed with Euro Profile Cylinder (Schlage® Keyway standard, Rekeyable)	15A1	Stainless Steel Lever Options.		
Non-Keyed Passage	15A2			
Non-Keyed Euro Profile Thumbturn Inside	15A3			
Non-Keyed Fixed Handle Outside, Operating Handle Inside	15A4			
Dummy Pair	15A5			
Sets with 2" x 10" Plates				
Keyed with Euro Profile Cylinder (Schlage® Keyway standard, Rekeyable)	15 B 1			
Non-Keyed Passage	15 B 2			
Non-Keyed Euro Profile Thumbturn Inside	15 B 3			
Non-Keyed Fixed Handle Outside, Operating Handle Inside	15 B 4			
Dummy Pair	15 B 5			

Handing Required

- Key codes may be specified. Fits standard door thickness of 1¾". Specify if thicker.
- $\bullet \ \, \text{Set includes plates, handles and cylinders (where applicable)}. \ \, \text{Multi Point lock mechanism is not included}. \\$

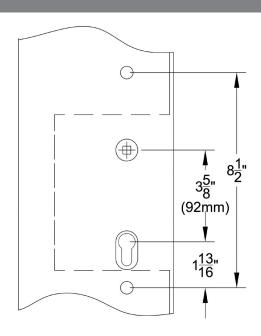
Weiser® keyway & Construction Key NOT available for Euro cylinder.

DOOR CONFIGURATION#5

Euro Profile Cylinder Below Handle 35/8" Center-to-Center

ref. Crestline®, Hoppe®, Hurd®, KFV®, Kolbe & Kolbe® Lincoln®, Loewen®, Oknoplast®, Paddock Lockmaster™, Peachtree®, Semco®, Sierra Pacific®, Signature®, Simpson® Therma-Tru®, Vetter®, Willmar®, Windsor® Weathershield®

Each Multi Point Lock Trim now includes the Spring Assist function which returns the lever to the neutral position and eliminates sagging handles.







SANDCAST BRONZE PLATES, ARCHED STYLE	Product Code	Lever Style (LH/RH)	Finish	List Price
Sets with 1½" x 11" Plates		See Pages 14-15 for Sandcast Bronze	Flat Black Bronze (FB)	\$369
Keyed with Euro Profile Cylinder (Schlage® Keyway standard, Rekeyable)	1511	Lever Options.	Medium Bronze (MB) Tumbled White Bronze (TWB)	
Non-Keyed Passage	1512			
Non-Keyed Euro Profile Thumbturn Inside	1513			
Non-Keyed Fixed Handle Outside, Operating Handle Inside	1514			
Dummy Pair	1515			
Sets with 2" x 10" Plates				
Keyed with Euro Profile Cylinder (Schlage® Keyway standard, Rekeyable)	1521			
Non-Keyed Passage	1522			
Non-Keyed Euro Profile Thumbturn Inside	1523			
Non-Keyed Fixed Handle Outside, Operating Handle Inside	1524			
Dummy Pair	1525			

Handing Required

- Key codes may be specified. Fits standard door thickness of 1¾". Specify if thicker.
- Set includes plates, handles and cylinders (where applicable). Multi Point lock mechanism is not included.

Weiser® keyway & Construction Key NOT available for Euro cylinder.

DOOR CONFIGURATION #5





Sand	cast Rectangular
2" x 10	" Non-Keyed
Montro	ose Levers

SANDCAST BRONZE PLATES, RECTANGULAR STYLE	Product Code	Lever Style (LH/RH)	Finish	List Price
Sets with 1½" x 11" Plates		See Pages 14-15 for	Flat Black Bronze (FB)	\$369
Keyed with Euro Profile Cylinder (Schlage® Keyway standard, Rekeyable)	1551	Sandcast Bronze Lever Options.	Medium Bronze (MB) Tumbled White Bronze (TWB)	
Non-Keyed Passage	1552			
Non-Keyed Euro Profile Thumbturn Inside	1553			
Non-Keyed Fixed Handle Outside, Operating Handle Inside	1554			
Dummy Pair	1555			
Sets with 2" x 10" Plates				
Keyed with Euro Profile Cylinder (Schlage® Keyway standard, Rekeyable)	1561			
Non-Keyed Passage	1562	_		
Non-Keyed Euro Profile Thumbturn Inside	1563	_		
Non-Keyed Fixed Handle Outside, Operating Handle Inside	1564	_		
Dummy Pair	1565	1		





TUSCANY BRONZE PLATES, TUSCANY STYLE	Product Code	Lever Style (LH/RH)	Finish	List Price
Sets with 11/2" x 111/4" Plates		See Pages 14-15 for	Flat Black Bronze (FB)	\$369
Keyed with Euro Profile Cylinder (Schlage® Keyway standard, Rekeyable)	1531	Tuscany Bronze Lever Options.	Medium Bronze (MB)	
Non-Keyed Passage	1532			
Non-Keyed Euro Profile Thumbturn Inside	1533			
Non-Keyed Fixed Handle Outside, Operating Handle Inside	1534			
Dummy Pair	1535			
Sets with 2" x 10½" Plates				
Keyed with Euro Profile Cylinder (Schlage® Keyway standard, Rekeyable)	1541			
Non-Keyed Passage	1542			
Non-Keyed Euro Profile Thumbturn Inside	1543			
Non-Keyed Fixed Handle Outside, Operating Handle Inside	1544			
Dummy Pair	1545			

Handing Required

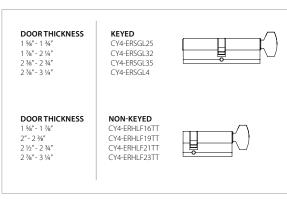
- Key codes may be specified. Fits standard door thickness of 1¾". Specify if thicker.
- $\bullet \ \, \text{Set includes plates, handles and cylinders (where applicable)}. \ Multi \ Point \ lock \ mechanism \ is \ not \ included. \\$

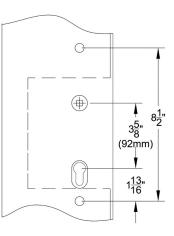
Weiser® keyway & Construction Key NOT available for Euro cylinder.

Door Configuration #5 Euro Profile Cylinder Below Handle

3 %" Center-to-Center







Keyed Plates with Euro Profile Cylinder

Standard Door Thickness: from 15%" to 134"

- 2 %6" Euro profile cylinder
- 3 ¾" Steel spindle
- 1 1/2" Rosette screws

Extended Door Thickness: Over 13/4" to 2"

- 3 1/32" Euro profile cylinder
- 3 ¾" Steel spindle
- 2" Rosette screws

Extended Door Thickness: Over 2" to 23/4"

- 3 5/32" Euro profile cylinder for 2 1/8" 2 1/4" thick door
- 3 11/32" Euro profile cylinder for 2 1/8" 2 3/4" thick door • 4 1/2" Steel spindle
- 2" Rosette screws for 2 1/8" 2 1/4" thick door
- 2 1/2" Rosette screws for 2 3/8" 2 3/4" thick door

Extended Door Thickness: Over 23/4" to 31/4"

- 4" Euro profile cylinder
- 5" Steel spindle • 3" Rosette screws

Non-Keyed Plates Includes non-keyed passage, fixed handle out/operating handle in, and dummy (uses screws only)

Standard Door Thickness: from 15/8" to 13/4"

- 1 21/32" Euro profile cylinder
- 3 34" Steel spindle
- 2" Half spindle for fixed handle out/operatin handle in
- 1 1/2" Rosette screws

Extended Door Thickness: Over 134" to 2"

- 3 ¾" Steel spindle
- 2" Half spindle for fixed handle out/operating handle in
- · 2" Rosette screws

Extended Door Thickness: Over 2" to 23/4"

- 4 1/2" Steel spindle
- 2" Half spindle for fixed handle out/operating handle in
- 2" Rosette screws for 2 1/8" 2 1/4" thick door
- 2 1/2" Rosette screws for 2 3/8" 2 3/4" thick door

Extended Door Thickness: Over 23/4" to 31/4"

- 5" Steel spindle
- 2 1/2" Half spindle for fixed handle out/operating handle in
- 3" Rosette screws

Charge for Re-Keying - \$3 (NET) per cylinder

- · Keying to Code
- Order by indicating "Key Code XXXXX" next to applicable locks
- Keying Alike
- Order by indicating "Keyed Alike" next to applicable locks if only one keyed alike group is wanted
- If ordering multiple groups (houses) indicate "**Keyed Alike House #**_" next to applicable locks

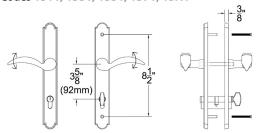
Set includes plates, handles and cylinders (where applicable). Multi Point lock mechanism is not included.

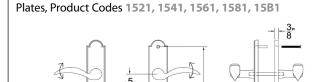
Crestline®, Hoppe®, Hurd®, KFV®, Kolbe & Kolbe®, Lincoln®, Loewen®, Oknoplast®, Paddock Lockmaster™

Peachtree®, Semco®Sierra Pacific®, Signature®, Simpson®, Therma-Tru®, Vetter®, Willmar®, Windsor®, Weathershield®

Keyed with Euro Profile Cylinder (for Active Door, Schlage® Keyway Standard, Rekeyable)

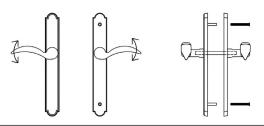
Product Codes 1511, 1531, 1551, 1571, 15A1





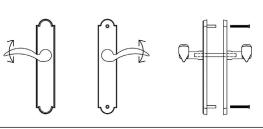


Product Codes 1512, 1532, 1552, 1572, 15A2



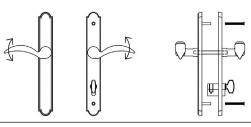
Product Codes 1522, 1542, 1562, 1582, 15B2

(92mm)

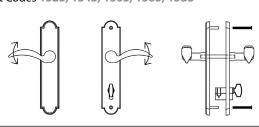


Non-Keyed, Euro Profile Style Thumbturn Inside (for Active Door)

Product Codes 1513, 1533, 1553, 1573, 15A3

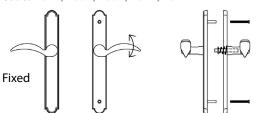


Product Codes 1523, 1543, 1563, 1583, 15B3

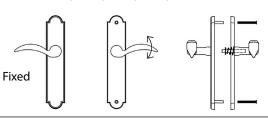


Non-Keyed, Fixed Handle Outside, Operating Handle Inside (for Semi-Active Door)

Product Codes 1514, 1534, 1554, 1574, 15A4

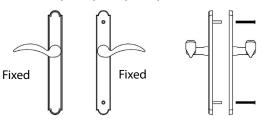


Product Codes 1524, 1544, 1564, 1584, 15B4

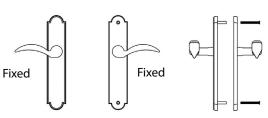


Dummy Pair (for Non-Active Door)

Product Codes 1515, 1535, 1555, 1575, 15A5



Product Codes 1525, 1545, 1565, 1585, 15B5

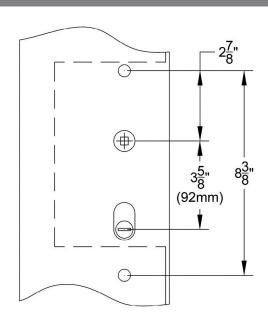


DOOR CONFIGURATION #6

American Cylinder Hub Below Handle 35/8" Center-to-Center

ref. Milgard®, Pella®

Each Multi Point Lock Trim now includes the Spring Assist function which returns the lever to the neutral position and eliminates sagging handles.







BRASS PLATES, CONCORD STYLE	Product Code	Lever Style (LH/RH)	Finish	List Price
Sets with 1½" x 11" Plates		See Pages 10-13 for	Polished Brass - Lifetime (US3)	\$331
Keyed with American Cylinder (Schlage® Keyway standard, Weiser® Keyway optional, Rekeyable)	1671	Brass Lever Options.	Oil Rubbed Bronze (US10B) Polished Nickel - Lifetime (US14) Satin Nickel (US15) Pewter (US15A) Flat Black (US19) Polished Chrome (US26) Unlacquered Brass (US3NL)*	
Non-Keyed Passage	1672]		
Non-Keyed American Style Thumbturn Inside	1673	- - -		
Non-Keyed Fixed Handle Outside, Operating Handle Inside	1674			
Dummy Pair	1675			
Sets with 2" x 10½" Plates				
Keyed with American Cylinder (Schlage® Keyway standard, Weiser® Keyway optional, Rekeyable)	1681	_		
Non-Keyed Passage	1682			
Non-Keyed American Style Thumbturn Inside	1683		*Unlacquered Brass (US3NL)	
Non-Keyed Fixed Handle Outside, Operating Handle Inside	1684		finish available for a \$20 List Price	
Dummy Pair	1685		upcharge per item.	

Handing Required

- Key codes may be specified. Fits standard door thickness of 1¾". Specify if thicker.
- Set includes plates, handles and cylinders (where applicable). Multi Point lock mechanism is not included.

- Specify by adding "W" to the beginning of Product Code.
- No upcharge for cylinder substitution. Can be keyed into existing Weiser® system.





BRASS PLATES, MODERN STYLE	Product Code	Lever Style (LH/RH)	Finish	List Price
Sets with 11/2" x 11" Plates		See Pages 10-13 for	Satin Brass (US4)	\$331
Keyed with American Cylinder	16A1	Brass Lever Options.	Oil Rubbed Bronze (US10B) Polished Nickel - Lifetime (US14)	
(Schlage® Keyway standard, Weiser® Keyway optional, Rekeyable)		-	Satin Nickel (US15)	
Non-Keyed Passage	16A2		Flat Black (US19) Polished Chrome (US26) Unlacquered Brass (US3NL)*	
Non-Keyed American Style Thumbturn Inside	16A3			
Non-Keyed Fixed Handle Outside, Operating Handle Inside	16A4			
Dummy Pair	16A5			
Sets with 2" x 10" Plates				
Keyed with American Cylinder	16 B 1			
(Schlage® Keyway standard, Weiser® Keyway optional, Rekeyable)		-		
Non-Keyed Passage	16 B 2			
Non-Keyed American Style Thumbturn Inside	16 B 3		*Unlacquered Brass (US3NL)	
Non-Keyed Fixed Handle Outside, Operating Handle Inside	16 B 4		finish available for a \$20 List Price	
Dummy Pair	16 B 5		upcharge per item.	





STAINLESS STEEL PLATES, MODERN STYLE	Product Code	Lever Style (LH/RH)	Finish	List Price
Sets with 1½" x 11" Plates		See Pages 14-15 for	Brushed Stainless Steel (SS)	\$331
Keyed with American Cylinder (Schlage® Keyway standard, Weiser® Keyway optional, Rekeyable)	16A1	Stainless Steel Lever Options.		
Non-Keyed Passage	16A2			
Non-Keyed American Style Thumbturn Inside	16A3			
Non-Keyed Fixed Handle Outside, Operating Handle Inside	16A4			
Dummy Pair	16A5	1		
Sets with 2" x 10" Plates				
Keyed with American Cylinder (Schlage® Keyway standard, Weiser® Keyway optional, Rekeyable)	16 B 1			
Non-Keyed Passage	16 B 2			
Non-Keyed American Style Thumbturn Inside	16 B 3			
Non-Keyed Fixed Handle Outside, Operating Handle Inside	16 B 4			
Dummy Pair	16 B 5			

Handing Required

- Key codes may be specified. Fits standard door thickness of 1¾". Specify if thicker.
- Set includes plates, handles and cylinders (where applicable). Multi Point lock mechanism is not included.

Weiser®(WR5) Keyway

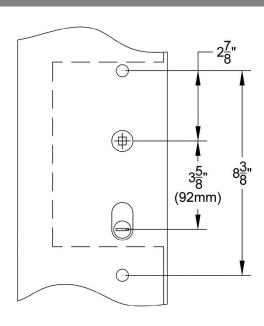
- Specify by adding "W" to the beginning of Product Code.
- No upcharge for cylinder substitution. Can be keyed into existing Weiser® system.

DOOR CONFIGURATION #6

American Cylinder Hub Below Handle 35/8" Center-to-Center

ref. Milgard®, Pella®

Each Multi Point Lock Trim now includes the Spring Assist function which returns the lever to the neutral position and eliminates sagging handles.







SANDCAST BRONZE PLATES, ARCHED STYLE	Product Code	Lever Style (LH/RH)	Finish	List Price
Sets with 11/2" x 11" Plates		See Pages 14-15 for	Flat Black Bronze (FB)	\$369
Keyed with American Cylinder	1611	Sandcast Bronze Lever Options.	Medium Bronze (MB) Tumbled White Bronze (TWB)	
(Schlage® Keyway standard, Weiser® Keyway optional, Rekeyable)			,	
Non-Keyed Passage	1612			
Non-Keyed American Style Thumbturn Inside	1613			
Non-Keyed Fixed Handle Outside, Operating Handle Inside	1614			
Dummy Pair	1615			
Sets with 2" x 10" Plates				
Keyed with American Cylinder	1621			
(Schlage® Keyway standard, Weiser® Keyway optional, Rekeyable)				
Non-Keyed Passage	1622			
Non-Keyed American Style Thumbturn Inside	1623			
Non-Keyed Fixed Handle Outside, Operating Handle Inside	1624			
Dummy Pair	1625			

Handing Required

- \bullet Key codes may be specified. Fits standard door thickness of 1% . Specify if thicker.
- Set includes plates, handles and cylinders (where applicable). Multi Point lock mechanism is not included.

- Specify by adding "W" to the beginning of Product Code.
- No upcharge for cylinder substitution. Can be keyed into existing Weiser® system.





SANDCAST BRONZE PLATES, RECTANGULAR STYLE	Product Code	Lever Style (LH/RH)	Finish	List Price
Sets with 11/2" x 11" Plates		See Pages 14-15 for	Flat Black Bronze (FB)	\$369
Keyed with American Cylinder	1651	Sandcast Bronze Lever Options.	Medium Bronze (MB) Tumbled White Bronze (TWB)	
(Schlage® Keyway standard, Weiser® Keyway optional, Rekeyable)			rambiea rrince bronze (1775)	
Non-Keyed Passage	1652			
Non-Keyed American Style Thumbturn Inside	1653			
Non-Keyed Fixed Handle Outside, Operating Handle Inside	1654			
Dummy Pair	1655			
Sets with 2" x 10" Plates				
Keyed with American Cylinder	1661			
(Schlage® Keyway standard, Weiser® Keyway optional, Rekeyable)				
Non-Keyed Passage	1662			
Non-Keyed American Style Thumbturn Inside	1663			
Non-Keyed Fixed Handle Outside, Operating Handle Inside	1664			
Dummy Pair	1665			





TUSCANY BRONZE PLATES, TUSCANY STYLE	Product Code	Lever Style (LH/RH)	Finish	List Price
Sets with 1½" x 11½" Plates		See Pages 14-15 for	Flat Black Bronze (FB)	\$369
Keyed with American Cylinder (Schlage® Keyway standard, Weiser® Keyway optional, Rekeyable)	1631	Tuscany Bronze Lever Options.	Medium Bronze (MB)	
Non-Keyed Passage	1632			
Non-Keyed American Style Thumbturn Inside	1633			
Non-Keyed Fixed Handle Outside, Operating Handle Inside	1634			
Dummy Pair	1635			
Sets with 2" x 101/2" Plates				
Keyed with American Cylinder (Schlage® Keyway standard, Weiser® Keyway optional, Rekeyable)	1641			
Non-Keyed Passage	1642			
Non-Keyed American Style Thumbturn Inside	1643			
Non-Keyed Fixed Handle Outside, Operating Handle Inside	1644			
Dummy Pair	1645			


Handing Required

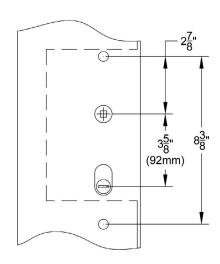
- Key codes may be specified. Fits standard door thickness of 1¾". Specify if thicker.
- $\bullet \ \, \text{Set includes plates, handles and cylinders (where applicable)}. \ \, \text{Multi Point lock mechanism is not included.}$

Weiser®(WR5) Keyway

- Specify by adding "W" to the beginning of Product Code.
- $\bullet \ \ No\ upcharge\ for\ cylinder\ substitution.\ \ Can\ be\ keyed\ into\ existing\ Weiser^{\circledast}\ system.$

Door Configuration #6 American Cylinder Below Handle 3 5/8" Center-to-Center





Keyed Plates with American Cylinder Includes non-keyed thumbturn inside

Standard Door Thickness: from 15/8" to 13/4"

- · Single cylinder tailpiece
- 3 ¾" Steel spindle
- 1 1/2" Rosette screws

Extended Door Thickness: Over 1¾" to 2"

- · Long single cylinder tailpiece
- 3 ¾" Steel spindle
- 1 1/2" Rosette screws

Extended Door Thickness: Over 2" to 23/4"

- Long single cylinder tailpiece for 2 1/8" 2 1/2" thick door
- Extra long single cylinder tailpiece for 2 %" 2 ¾" thick door
- 4 1/2" Steel spindle
- 2" Rosette screws for 2 1/8" 2 1/4" thick door
- 2 1/2" Rosette screws for 2 3/8" 2 3/4" thick door

Extended Door Thickness: Over 2¾" to 3¼"

- Extra long single cylinder tailpiece
- 5" Steel spindle
- 3" Rosette screws

Non-Keyed Plates Includes non-keyed passage, fixed handle out/operating handle in, and dummy (uses screws only)

Standard Door Thickness: from 15%" to 134"

- Thumbturn tailpiece
- 3 ¾" Steel spindle
- 2" Half spindle for fixed handle out/operating handle in
- 1 1/2" Rosette screws

Extended Door Thickness: Over 1¾" to 2"

- Thumbturn tailniece
- 3 ¾" Steel spindle
- 2" Half spindle for fixed handle out/operating handle in
- 2" Rosette screws

Extended Door Thickness: Over 2" to 23/4"

- Long Thumbturn tailpiece for 2 1/8" 2 1/2" thick door
- Extra long thumbturn tailpiece for 2 1/8" 2 3/4" thick door
- 4 ½" Steel spindle
- 2" Half spindle for fixed handle out/operating handle in
- 2" Rosette screws for 2 1/8" 2 1/4" thick door
- 2 ½" Rosette screws for 2 %" 2 ¾" thick door

Extended Door Thickness: Over 2¾" to 3¼"

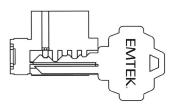
- Extra long thumbturn tailpiece
- 5" Steel spindle
- 2 ½" Half spindle for fixed handle out/operating handle in
- 3" Rosette screws

Charge for Re-Keying - \$3 (NET) per cylinder

- Keying to Code
- Order by indicating "Key Code XXXXX" next to applicable locks
- Keying Alike
- Order by indicating "Keyed Alike" next to applicable locks if only one keyed alike group is wanted
- If ordering multiple groups (houses) indicate "Keyed Alike House #_" next to applicable locks

Charge for Construction Keying - \$4 (NET) per cylinder

- Locks that are both construction keyed and keyed alike in a house group will be charged a total of \$7 (NET) per cylinder
- · Lost ball system
- Last four pin locations drilled for lost ball application
- Master key pins used for code variability
- Construction keys and owner keys sent separately
- Order by indicating "Construction Keyed, House #_" next to applicable locks



Construction devices used on one or more of last four positions



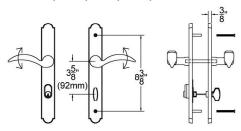
Dimples drilled in plug in this position

Set includes plates, handles and cylinders (where applicable). Multi Point lock mechanism is not included.

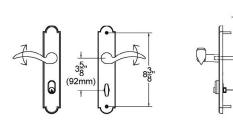
Milgard®, Pella®

Keyed with American Cylinder (for Active Door, Schlage® Keyway Standard, Weiser® Keyway Optional, Rekeyable)

Product Codes 1611, 1631, 1651, 1671, 16A1

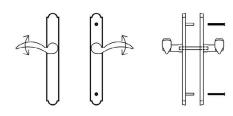


Product Codes 1621, 1641, 1661, 1681, 16B1

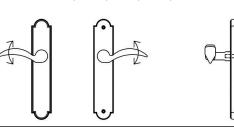


Non-Keyed, Passage (for Semi-Active Door)

Product Codes 1612, 1632, 1652, 1672, 16A2



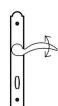
Product Codes 1622, 1642, 1662, 1682, 16B2

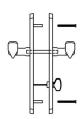


Non-Keyed, American Style Thumbturn Inside (for Active Door)

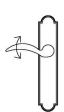
Product Codes 1613, 1633, 1653, 1673, 16A3

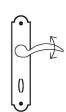


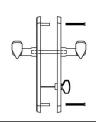




Product Codes 1623, 1643, 1663, 1683, 16B3

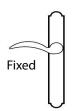


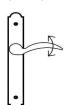


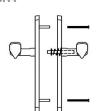


Non-Keyed, Fixed Handle Outside, Operating Handle Inside (for Semi-Active Door)

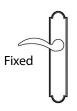
Product Codes 1614, 1634, 1654, 1674, 16A4



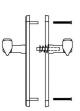




Product Codes 1624, 1644, 1664, 1684, 16B4

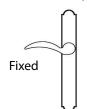


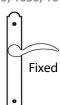


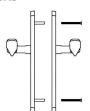


Dummy Pair (for Non-Active Door)

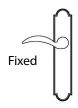
Product Codes 1615, 1635, 1655, 1675, 16A5



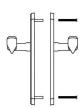




Product Codes 1625, 1645, 1665, 1685, 16B5







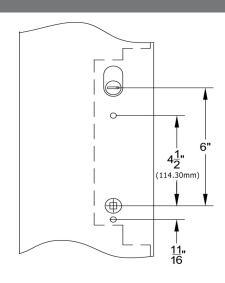
DOOR CONFIGURATION

#7

American Cylinder Hub Above Handle 6" Center-to-Center

ref. Trillenium® (formerly W&F Manufacturing)

Each Multi Point Lock Trim now includes the Spring Assist function which returns the lever to the neutral position and eliminates sagging handles.







BRASS PLATES, MODERN STYLE	Product Code	Lever Style (LH/RH)	Finish	List Price
Sets with 2" x 10" Plates		See Pages 10-13 for	Satin Brass (US4)	\$331
Keyed with American Cylinder (Schlage® Keyway standard, Weiser® Keyway optional, Rekeyable)	17 B 1	Brass Lever Options.	Oil Rubbed Bronze (US10B) Polished Nickel - Lifetime (US14) Satin Nickel (US15) Flat Black (US19) Polished Chrome (US26) Unlacquered Brass (US3NL)*	
Non-Keyed American Style Thumbturn Inside	17 B 3			
Dummy Pair	17 B 5			
Non-Keyed American Style Thumbturn Inside, Fixed Handles	17 B 6			
			*Unlacquered Brass (US3NL) finish available for a \$20 List Price upcharge per item.	

Handing Required

- Key codes may be specified. Fits standard door thickness of 1¾". Specify if thicker.
- Set includes plates, handles and cylinders (where applicable). Multi Point lock mechanism is not included.

- Specify by adding "W" to the beginning of Product Code.
- No upcharge for cylinder substitution. Can be keyed into existing Weiser® system.





STAINLESS STEEL PLATES, MODERN STYLE	Product Code	Lever Style (LH/RH)	Finish	List Price
Sets with 2" x 10" Plates		See Pages 14-15 for Stainless Steel Lever Options.	Brushed Stainless Steel (SS)	\$331
Keyed with American Cylinder (Schlage® Keyway standard, Weiser® Keyway optional, Rekeyable)	17 B 1			
Non-Keyed American Style Thumbturn Inside	17 B 3			
Dummy Pair	17 B 5			
Non-Keyed American Style Thumbturn Inside, Fixed Handles	17 B 6			





SANDCAST BRONZE PLATES, RECTANGULAR STYLE	Product Code	Lever Style (LH/RH)	Finish	List Price
Sets with 2" x 10" Plates		See Pages 14-15 for Sandcast Bronze Lever Options.	Flat Black Bronze (FB) Medium Bronze (MB) Tumbled White Bronze (TWB)	\$369
Keyed with American Cylinder (Schlage® Keyway standard, Weiser® Keyway optional, Rekeyable)	1761			
Non-Keyed American Style Thumbturn Inside	1763			
Dummy Pair	1765			
Non-Keyed American Style Thumbturn Inside, Fixed Handles	1766			





SANDCAST BRONZE PLATES, ARCHED STYLE	Product Code	Lever Style (LH/RH)	Finish	List Price
Sets with 2" x 10" Plates		See Pages 14-15 for Sandcast Bronze Lever Options.	Flat Black Bronze (FB) Medium Bronze (MB) Tumbled White Bronze (TWB)	\$369
Keyed with American Cylinder (Schlage® Keyway standard, Weiser® Keyway optional, Rekeyable)	1721			
Non-Keyed American Style Thumbturn Inside	1723			
Dummy Pair	1725			
Non-Keyed American Style Thumbturn Inside, Fixed Handles	1726			

63 emtek.com 800.356.2741

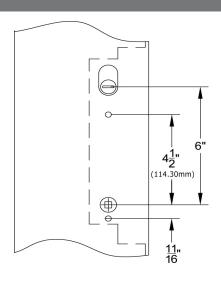
DOOR CONFIGURATION

#7

American Cylinder Hub Above Handle 6" Center-to-Center

ref. Trillenium® (formerly W&F Manufacturing)

Each Multi Point Lock Trim now includes the Spring Assist function which returns the lever to the neutral position and eliminates sagging handles.







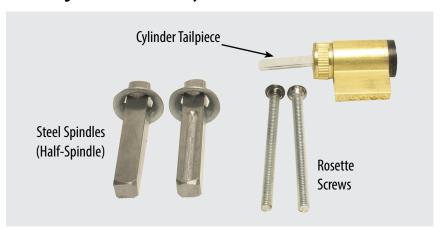
TUSCANY BRONZE PLATES, TUSCANY STYLE	Product Code	Lever Style (LH/RH)	Finish	List Price
Sets with 2" x 10½" Plates		See Pages 14-15 for Tuscany Bronze Lever Options.	Flat Black Bronze (FB) Medium Bronze (MB)	\$369
Keyed with American Cylinder (Schlage® Keyway standard, Weiser® Keyway optional, Rekeyable)	1741			
Non-Keyed American Style Thumbturn Inside	1743			
Dummy Pair	1745			
Non-Keyed American Style Thumbturn Inside, Fixed Handles	1746			

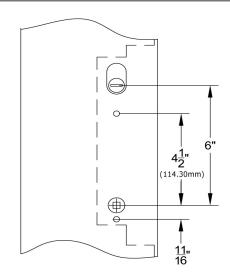
Handing Required

- Key codes may be specified. Fits standard door thickness of 1¾". Specify if thicker.
- Set includes plates, handles and cylinders (where applicable). Multi Point lock mechanism is not included.

- Specify by adding "W" to the beginning of Product Code.
- No upcharge for cylinder substitution. Can be keyed into existing Weiser® system.

Door Configuration #7 American Cylinder Above Handle 6" Center-to-Center





Keyed Plates with American Cylinder Includes non-keyed thumbturn inside

Standard Door Thickness: from 15/8" to 13/4"

- Single cylinder tailpiece
- 2" Steel spindles (half-spindle)
- 2" Rosette screws

Extended Door Thickness: Over 134" to 23%"

- Long single cylinder tailpiece for 1 1/8" 2 1/2" thick door
- Extra long single cylinder tailpiece for 2 %" thick door
- 2" Steel spindles (half-spindle)
- 2" Rosette screws for 1 1%" thick door
- 2 1/2" Rosette screws for 2" 2 3/8" thick door
- 3" Rosette screws for 2 1/2" 2 5/8" thick door

Extended Door Thickness: Over 23/8" to 27/8"

- Extra long single cylinder tailpiece
- 2 ½" Steel spindles (half-spindle)
- 3" Rosette screws for 2 3/4" 2 7/8" thick door
- 3 1/2" Rosette screws for 3" 3 1/4" thick door

Non-Keyed Plates Includes non-keyed passage, fixed handle out/operating handle in, & dummy (uses screws only)

Standard Door Thickness: from 15%" to 134"

- Thumbturn tailpiece
- 2" Steel spindles (half-spindle)
- 2" Rosette screws

Extended Door Thickness: Over 134" to 238"

- Long thumbturn tailpiece for 1 1/8" 2 1/2" thick door
- Extra long thumbturn tailpiece for 2 %" thick door
- 2" Steel spindles (half-spindle)
- 2" Rosette screws for 1 1/8" thick door
- 2 1/2" Rosette screws for 2" 2 3/8" thick door
- 3" Rosette screws for 2 1/2" 2 5/8" thick door

Extended Door Thickness: Over 23/8" to 27/8"

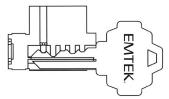
- Extra long single cylinder tailpiece
- 2 1/2" Steel spindles (half-spindle)
- 3" Rosette screws for 2 34" 2 78" thick door
- 3 1/2" Rosette screws for 3" 3 1/4" thick door

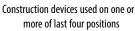
Charge for Re-Keying - \$3 (NET) per cylinder

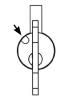
- Keying to Code
- Order by indicating "Key Code XXXXX" next to applicable locks
- Keying Alike
- Order by indicating "Keyed Alike" next to applicable locks if only one keyed alike group is wanted
- If ordering multiple groups (houses) indicate "**Keyed Alike House** #_" next to applicable locks

Charge for Construction Keying - \$4 (NET) per cylinder

- Locks that are both construction keyed and keyed alike in a house group will be charged a total of \$7 (NET) per cylinder
- Lost ball system
- Last four pin locations drilled for lost ball application
- Master key pins used for code variability
- Construction keys and owner keys sent separately
- Order by indicating "Construction Keyed, House # " next to applicable locks







Dimples drilled in plug in this position

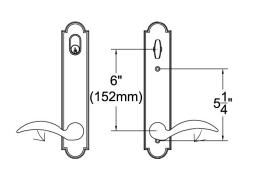
65 emtek.com 800.356.2741

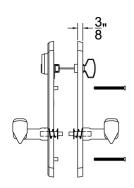
DOOR CONFIGURATION #7 Specification Sheet for Components and Door Thickness

Set includes plates, handles and cylinders (where applicable). Multi Point lock mechanism is not included. Trillenium® (formerly W&F Manufacturing)

Keyed with American Cylinder (for Active Door, Schlage® Keyway Standard, Weiser® Keyway Optional, Rekeyable)

Product Codes 1721, 1741,1761, 17B1

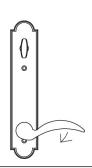


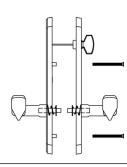


Non-Keyed, American Style Thumbturn Inside (Active Door)

Product Codes 1723, 1743, 1763, 17B3




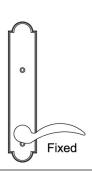


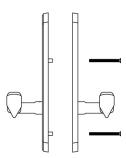


Dummy Pair (for Non-Active Door)

Product Codes 1725, 1745, 1765, 17B5



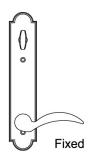


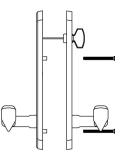


Non-Keyed, Fixed Handles, American Style Thumbturn Inside (for Semi-Active Door)

Product Codes 1726, 1746, 1766, 17B6







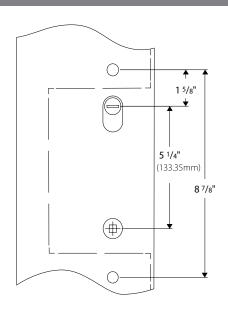
DOOR CONFIGURATION

#8

American Cylinder Hub Above Handle 5¼" Center-to-Center

ref. Neuma Doors®

Each Multi Point Lock Trim now includes the Spring Assist function which returns the lever to the neutral position and eliminates sagging handles.







STAINLESS STEEL PLATES, MODERN STYLE	Product Code	Lever Style (LH/RH)	Finish	List Price
Sets with 1½" x 11" Plates		See Pages 14-15	Brushed Stainless Steel (SS)	\$331
Keyed with American Cylinder (Schlage® Keyway standard, Weiser® Keyway optional, Rekeyable)	18A1	for Stainless Steel Lever Options.		
Non-Keyed Passage	18A2			
Non-Keyed American Style Thumbturn Inside	18A3			
Non-Keyed Fixed Handle Outside, Operating Handle Inside	18A4			
Sets with 2" x 10" Plates				
Keyed with American Cylinder	18 B 1			
(Schlage® Keyway standard, Weiser® Keyway optional, Rekeyable)				
Non-Keyed Passage	18 B 2			
Non-Keyed American Style Thumbturn Inside	18 B 3			
Non-Keyed Fixed Handle Outside, Operating Handle Inside	18 B 4			

Handing Required

- \bullet Key codes may be specified. Fits standard door thickness of 1¾". Specify if thicker.
- Set includes plates, handles and cylinders (where applicable). Multi Point lock mechanism is not included.

Weiser®(WR5) Keyway

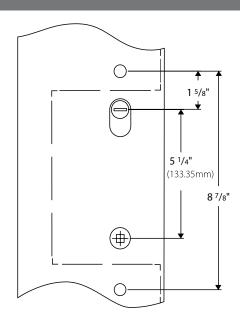
- Specify by adding "W" to the beginning of Product Code.
- No upcharge for cylinder substitution. Can be keyed into existing Weiser® system.

DOOR CONFIGURATION #8

American Cylinder Hub Above Handle 5¼" Center to Center

ref. Neuma Doors®

Each Multi Point Lock Trim now includes the Spring Assist function which returns the lever to the neutral position and eliminates sagging handles.







SANDCAST BRONZE PLATES, RECTANGULAR STYLE	Product Code	Lever Style (LH/RH)	Finish	List Price
Sets with 1½" x 11" Plates		See Pages 14-15 for Sandcast Bronze	Flat Black Bronze (FB)	\$369
Keyed with American Cylinder (Schlage® Keyway standard, Weiser® Keyway optional, Rekeyable)	1851	Lever Options.	Medium Bronze (MB) Tumbled White Bronze (TWB)	
Non-Keyed Passage	1852			
Non-Keyed American Style Thumbturn Inside	1853			
Non-Keyed Fixed Handle Outside, Operating Handle Inside	1854			
Sets with 2" x 10" Plates				
Keyed with American Cylinder	1861			
(Schlage® Keyway standard, Weiser® Keyway optional, Rekeyable)				
Non-Keyed Passage	1862			
Non-Keyed American Style Thumbturn Inside	1863			
Non-Keyed Fixed Handle Outside, Operating Handle Inside	1864			

Handing Required

- Key codes may be specified. Fits standard door thickness of 1¾". Specify if thicker.
- Set includes plates, handles and cylinders (where applicable). Multi Point lock mechanism is not included.

- Specify by adding "W" to the beginning of Product Code.
- No upcharge for cylinder substitution. Can be keyed into existing Weiser® system.





SANDCAST BRONZE PLATES, ARCHED STYLE	Product Code	Lever Style (LH/RH)	Finish	List Price
Sets with 1½" x 11" Plates		See Pages 14-15 for	Flat Black Bronze (FB)	\$369
Keyed with American Cylinder (Schlage® Keyway standard, Weiser® Keyway optional, Rekeyable)	1811	Sandcast Bronze Lever Options.	Medium Bronze (MB) Tumbled White Bronze (TWB)	
Non-Keyed Passage	1812			
Non-Keyed American Style Thumbturn Inside	1813			
Non-Keyed Fixed Handle Outside, Operating Handle Inside	1814			
Sets with 2" x 10" Plates				
Keyed with American Cylinder	1821			
(Schlage® Keyway standard, Weiser® Keyway optional, Rekeyable)				
Non-Keyed Passage	1822			
Non-Keyed American Style Thumbturn Inside	1823			
Non-Keyed Fixed Handle Outside, Operating Handle Inside	1824			





TUSCANY BRONZE PLATES, TUSCANY STYLE	Product Code	Lever Style (LH/RH)	Finish	List Price
Sets with 1½" x 111/8" Plates		See Pages 14-15	Flat Black Bronze (FB)	\$369
Keyed with American Cylinder (Schlage® Keyway standard, Weiser® Keyway optional, Rekeyable)	1831	for Tuscany Bronze Lever Options.	Medium Bronze (MB)	
Non-Keyed Passage	1832			
Non-Keyed American Style Thumbturn Inside	1833			
Non-Keyed Fixed Handle Outside, Operating Handle Inside	1834			
Sets with 2" x 101/2" Plates				
Keyed with American Cylinder (Schlage® Keyway standard, Weiser® Keyway optional, Rekeyable)	1841			
Non-Keyed Passage	1842			
Non-Keyed American Style Thumbturn Inside	1843			
Non-Keyed Fixed Handle Outside, Operating Handle Inside	1844			


Handing Required

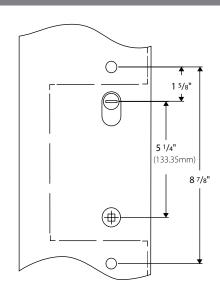
- Key codes may be specified. Fits standard door thickness of 1¾". Specify if thicker.
- Set includes plates, handles and cylinders (where applicable). Multi Point lock mechanism is not included.

Weiser®(WR5) Keyway

- Specify by adding "W" to the beginning of Product Code.
- No upcharge for cylinder substitution. Can be keyed into existing Weiser® system.

Door Configuration #8 American Cylinder Above Handle 5 ¼" Center-to-Center





Keyed Plates with American Cylinder Includes non-keyed thumbturn inside

Standard Door Thickness: from 15/8" to 13/4"

- · Single cylinder tailpiece
- 3 ¾" Steel spindle
- 2" Rosette screws

Extended Door Thickness: Over 1¾" to 2"

- · Long single cylinder tailpiece
- 3 ¾" Steel spindle
- 2" Rosette screws for 1 %" thick door
- 2 1/2" Rosette screws for 2" thick door

Extended Door Thickness: Over 2" to 23/4"

- Long single cylinder tailpiece for 2 ½" 2 ½" thick door
- Extra long single cylinder tailpiece for 2 %" 2 ¾" thick door
- 4 1/2" Steel spindle
- 2 1/2" Rosette screws for 2 1/8" 2 3/8" thick door
- 3" Rosette screws for 2 1/2" 2 3/4" thick door

Extended Door Thickness: Over 2¾" to 3¼"

- · Extra long single cylinder tailpiece
- 5" Steel spindle
- 3" Rosette screws for 2 %" thick door
- 3 1/2" Rosette screws for 3" 3 1/4" thick door

Non-Keyed Plates Includes non-keyed passage, fixed handle out/operating handle in, and dummy (uses screws only)

Standard Door Thickness: from 15%" to 134"

- Thumbturn tailpiece
- 3 ¾" Steel spindle
- 2" Half spindle for fixed handle out/operating handle in
- 1 1/2" Rosette screws

Extended Door Thickness: Over 134" to 2"

- Thumbturn tailpiece
- 3 ¾" Steel spindle
- 2" Half spindle for fixed handle out/operating handle in
- 2" Rosette screws

Extended Door Thickness: Over 2" to 23/4"

- \bullet Long Thumbturn tailpiece for 2 ½" 2 ½" thick door
- Extra long thumbturn tailpiece for 2 1/8" 2 1/4" thick door
- 4 1/2" Steel spindle
- 2" Half spindle for fixed handle out/operating handle in
- 2" Rosette screws for 2 1/8" 2 3/8" thick door
- 2 1/2" Rosette screws for 2 1/2" 2 3/4" thick door

Extended Door Thickness: Over 23/4" to 31/4"

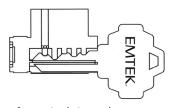
- Extra long thumbturn tailpiece
- 5" Steel spindle
- 2 ½" Half spindle for fixed handle out/operating handle in
- 3" Rosette screws

Charge for Re-Keying - \$3 (NET) per cylinder

- Keying to Code
- Order by indicating "Key Code XXXXX" next to applicable locks
- Keying Alike
- Order by indicating "**Keyed Alike**" next to applicable locks if only one keyed alike group is wanted
- If ordering multiple groups (houses) indicate "**Keyed Alike House** #_" next to applicable locks

Charge for Construction Keying - \$4 (NET) per cylinder

- Locks that are both construction keyed and keyed alike in a house group will be charged a total of \$7 (NET) per cylinder
- · Lost ball system
- · Last four pin locations drilled for lost ball application
- Master key pins used for code variability
- Construction keys and owner keys sent separately
- Order by indicating "Construction Keyed, House #_" next to applicable locks



Construction devices used on one or more of last four positions



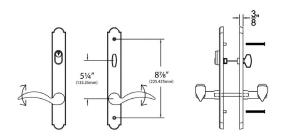
Dimples drilled in plug in this position

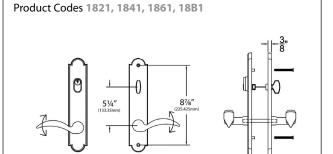
Set includes plates, handles and cylinders (where applicable). Multi Point lock mechanism is not included.

Neuma Doors®

Keyed with American Cylinder (for Active Door, Schlage® Keyway Standard, Weiser® Keyway Optional, Rekeyable)

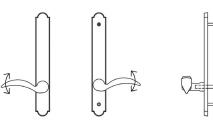
Product Codes 1811, 1831, 1851, 18A1

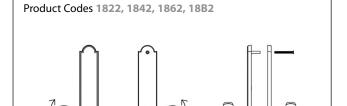




Non-Keyed, Passage (for Semi-Active Door)

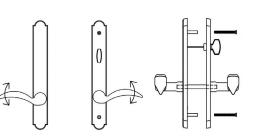
Product Codes 1812, 1832, 1852, 18A2

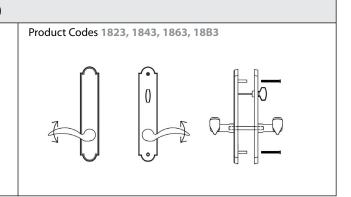




Non-Keyed, American Style Thumbturn Inside (for Active Door)

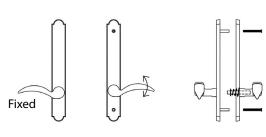
Product Codes 1813, 1833, 1853, 18A3

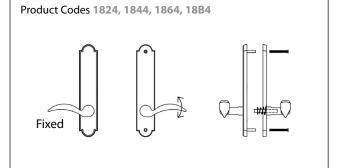




Non-Keyed, Fixed Handle Outside, Operating Handle Inside (for Semi-Active Door)

Product Codes 1814, 1834, 1854, 18A4





PRODUCT INDEX

PRODUCT CODE	PAGE	PRODUCT CODE	PAGE	PRODUCT CODE	PAGE	PRODUCT CODE	PAGE
1L1A11	18	11B2	27, 31	16B3	57, 61	1182	26, 31
1L1A12	18	11B3	27, 31	16B4	57, 61	1183	26, 31
1L1A12	18	11B3	27, 31	16B5	57,61	1184	26, 31
1L1A13	18	11B4 11B5	27, 31	17B1	62, 63, 66	1185	26, 31
1L1A14	18	1163 12A1	33, 37	17B1	62, 63, 66	1211	34, 37
1L1A13	18	12A1 12A2	33, 37 33, 37	17B5	62, 63, 66	1211	34, 37
1L1A21	18	12A2 12A3	33, 37 33, 37	17B3 17B6	62, 63, 66	1212	34, 37 34, 37
1L1A22	18	12A3 12A4	33, 37 33, 37	1760 18A1	67, 71	1213	34, 37
1L1A23	18	12A4 12A5		18A2			
1L1A24 1L1A25	18	12A3 12B1	33, 37 33, 37	18A3	67, 71 67, 71	1215 1221	34, 37 34, 37
1L1A23	23	12B1 12B2	33, 37 33, 37	18A4	67, 71	1221	
1L1A51	23	12B2 12B3		18B1		1222	34, 37
1L1A52 1L1A53	23	12B3 12B4	33, 37 33, 37	18B2	67, 71	1223	34, 37 34, 37
	23	12B4 12B5		18B3	67, 71		
1L1A54 1L1A55			33, 37		67, 71	1225	34, 37
1L1M11	23 17	13A1 13A2	39, 43	18B4 1111	67, 71	1231 1232	35, 37
			39, 43		28, 31		35, 37
1L1M12	17	13A3	39, 43	1112	28, 31	1233	35, 37
1L1M13	17 17	13A4	39, 43	1113	28, 31	1234	35, 37
1L1M14	17	13A5	39, 43	1114	28, 31	1235	35, 37
1L1M15	17	13B1	39, 43	1115	28, 31	1241	35, 37
1L1M21	17	13B2	39, 43	1121	28, 31	1242	35, 37
1L1M22	17	13B3	39, 43	1122	28, 31	1243	35, 37
1L1M23	17	13B4	39, 43	1123	28, 31	1244	35, 37
1L1M24	17	13B5	39, 43	1124	28, 31	1245	35, 37
1L1M25	17	14A1	45, 49	1125	28, 31	1251	35, 37
1L1M51	22	14A2	45, 49	1131	29, 31	1252	35, 37
1L1M52	22	14A3	45, 49	1132	29, 31	1253	35, 37
1L1M53	22	14A4	45, 49	1133	29, 31	1254	35, 37
1L1M54	22	14A5	45, 49	1134	29, 31	1255	35, 37
1L1M55	22	14B1	45, 49	1135	29, 31	1261	35, 37
1L1R11	16	14B2	45, 49	1141	29, 31	1262	35, 37
1L1R12	16	14B3	45, 49	1142	29, 31	1263	35, 37
1L1R13	16	14B4	45, 49	1143	29, 31	1264	35, 37
1L1R14	16	14B5	45, 49	1144	29, 31	1265	35, 37
1L1R15	16	15A1	51, 55	1145	29, 31	1271	32, 37
1L1R21	16	15A2	51, 55	1151	29, 31	1272	32, 37
1L1R22	16	15A3	51, 55	1152	29, 31	1273	32, 37
1L1R23	16	15A4	51, 55	1153	29, 31	1274	32, 37
1L1R24	16	15A5	51, 55	1154	29, 31	1275	32, 37
1L1R25	16	15B1	51, 55	1155	29, 31	1281	32, 37
1L1R51	21	15B2	51, 55	1161	29, 31	1282	32, 37
1L1R52	21	15B3	51, 55	1162	29, 31	1283	32, 37
1L1R53	21	15B4	51, 55	1163	29, 31	1284	32, 37
1L1R54	21	15B5	51, 55	1164	29, 31	1285	32, 37
1L1R55	21	16A1	57, 61	1165	29, 31	1311	40, 43
11A1	27, 31	16A2	57, 61	1171	26, 31	1312	40, 43
11A2	27, 31	16A3	57, 61	1172	26, 31	1313	40, 43
11A3	27, 31	16A4	57, 61	1173	26, 31	1314	40, 43
11A4	27, 31	16A5	57, 61	1174	26, 31	1315	40, 43
11A5	27, 31	16B1	57, 61	1175	26, 31	1321	40, 43
11B1	27, 31	16B2	57, 61	1181	26, 31	1322	40, 43

PRODUCT		PRODUCT		PRODUCT		PRODUCT	
CODE	PAGE	CODE	PAGE	CODE	PAGE	CODE	PAGE
1323	40, 43	1444	47, 49	1565	53, 55	1721	63, 66
1324	40, 43	1445	47, 49	1571	50, 55	1723	63, 66
1325	40, 43	1451	47, 49	1572	50, 55	1725	63, 66
1331	41, 43	1452	47, 49	1573	50, 55	1726	63, 66
1332	41, 43	1453	47, 49	1574	50, 55	1741	64, 66
1333	41, 43	1454	47, 49	1575	50, 55	1743	64, 66
1334	41, 43	1455	47, 49	1581	50, 55	1745	64, 66
1335	41, 43	1461	47, 49	1582	50, 55	1746	64, 66
1341	41, 43	1462	47, 49	1583	50, 55	1761	63, 66
1342	41, 43	1463	47, 49	1584	50, 55	1763	63, 66
1343	41, 43	1464	47, 49	1585	50, 55	1765	63, 66
1344	41, 43	1465	47, 49	1611	58, 61	1766	63, 66
1345	41, 43	1471	44, 49	1612	58, 61	1811	69, 71
1351	41, 43	1472	44, 49	1613	58, 61	1812	69, 71
1352	41, 43	1473	44, 49	1614	58, 61	1813	69, 71
1353	41, 43	1474	44, 49	1615	58, 61	1814	69, 71
1354	41, 43	1475	44, 49	1621	58, 61	1821	69, 71
1355	41, 43	1481	44, 49	1622	58, 61	1822	69, 71
1361	41, 43	1482	44, 49	1623	58, 61	1823	69, 71
1362	41, 43	1483	44, 49	1624	58, 61	1824	69, 71
1363	41, 43	1484	44, 49	1625	58, 61	1831	69, 71
1364	41, 43	1485	44, 49	1631	59, 61	1832	69, 71
1365	41, 43	1511	52, 55	1632	59, 61	1833	69, 71
1371	38, 43	1512	52, 55	1633	59, 61	1834	69, 71
1372	38, 43	1513	52, 55	1634	59, 61	1841	69, 71
1373	38, 43	1514	52, 55	1635	59, 61	1842	69, 71
1374	38, 43	1515	52, 55	1641	59, 61	1843	69, 71
1375	38, 43	1521	52, 55	1642	59, 61	1844	69, 71
1381	38, 43	1522	52, 55	1643	59, 61	1851	68, 71
1382	38, 43	1523	52, 55	1644	59, 61	1852	68, 71
1383	38, 43	1524	52, 55	1645	59, 61	1853	68, 71
1384	38, 43	1525	52, 55	1651	59, 61	1854	68, 71
1385	38, 43	1531	53, 55	1652	59, 61	1861	68, 71
1411	46, 49	1532	53, 55	1653	59, 61	1862	68, 71
1412	46, 49	1533	53, 55	1654	59, 61	1863	68, 71
1413	46, 49	1534	53, 55	1655	59, 61	1864	68, 71
1414	46, 49	1535	53, 55	1661	59, 61		,
1415	46, 49	1541	53, 55	1662	59, 61		
1421	46, 49	1542	53, 55	1663	59, 61		
1422	46, 49	1543	53, 55	1664	59, 61		
1423	46, 49	1544	53, 55	1665	59, 61		
1424	46, 49	1545	53, 55	1671	56, 61		
1425	46, 49	1551	53, 55	1672	56, 61		
1431	47, 49	1552	53, 55	1673	56, 61		
1432	47, 49	1553	53, 55	1674	56, 61		
1433	47, 49	1554	53, 55	1675	56, 61		
1434	47, 49	1555	53, 55	1681	56, 61		
1435	47, 49	1561	53, 55	1682	56, 61		
1441	47, 49	1562	53, 55	1683	56, 61		
1442	47, 49	1563	53, 55	1684	56, 61		
1443	47, 49	1564	53, 55	1685	56, 61		
1		1		T		1	

EMTEK_®

Multi Point Lock Trim Order Form	Acct#
Order Placed By	Date
Billing Information	Shipping Address
Company Name	Company Name
Address	Address
City State, Zip	City State, Zip
Telephone	Telephone
PO#	Note

QTY	Configuration	Product Code	Lever Style	Handing (LH/RH)	Finish	Price

Please Fax Order Form to (800) 577-5771 or Email to orders@emtek.com

LIFETIME LIMITED WARRANTY

Subject to the terms and conditions of this warranty, EMTEK Products Group LLC ("Company") extends a lifetime limited warranty* to the original consumer user ("Original User") of our product ("Product") against defects in material and workmanship, as long as the Original User occupies the residential premises upon which the Product was originally installed.

*Electronic components warranted TWO (2) YEARS

This warranty only applies to the Original User of the Products. This warranty is not transferable. This warranty applies to all products sold on or after April 2, 2012.

Original User: The Original User will return the defective Product to the retailer from whom it was purchased, accompanied by a statement of defects and proof of purchase.

What EMTEK will do: Upon return of the defective Product to EMTEK for inspection, free and clear of all liens and encumbrances and accompanied by the statement of defects and proof of purchase, EMTEK's sole obligation, at its option, is to either repair or replace the Product, or refund the original retailer purchase price in exchange for the Product.

THE COMPANY MAKES NO OTHER WARRANTY OTHER THAN AS EXPRESSLY STATED HEREIN, AND ALL IMPLIED WARRANTIES, INCLUDING ANY WARRANTY OF MERCHANTABILITY OR FITNESS FOR A PARTICULAR PURPOSE, ARE HEREBY EXCLUDED.

THE COMPANY'S MAXIMUM LIABILITY HEREUNDER IS LIMITED TO THE PURCHASE PRICE OF THE PRODUCT. IN NO EVENT SHALL THE COMPANY BE LIABLE FOR ANY CONSEQUENTIAL, INDIRECT, INCIDENTAL OR SPECIAL AND/OR PUNITIVE DAMAGES OF ANY NATURE ARISING FROM THE SALE OR USE OF THE PRODUCT, WHETHER BASED ON CONTRACT, WARRANTY, TORT, STRICT LIABILITY, PATENT INFRINGEMENT, OR OTHERWISE, EVEN IF ADVISED OF THE POSSIBILITY OF SUCH DAMAGES. Some local laws do not allow the exclusion or limitation of incidental or consequential damages, so the above exclusion or limitation may not apply to you. This warranty gives specific legal rights and a buyer may also have other rights which may vary from state to state.

WHAT IS NOT COVERED: THE FOLLOWING COSTS, EXPENSES AND DAMAGES ARE NOT COVERED BY THE PROVISIONS OF THIS LIMITED WARRANTY: (I) LABOR COSTS INCLUDING, BUT NOT LIMITED TO, SUCH COSTS AS THE REMOVAL AND RE-INSTALLATION OF PRODUCT; AND (II) SHIPPING AND FREIGHT EXPENSES REQUIRED TO RETURN PRODUCT TO EMTEK.

THE PROVISIONS OF THIS WARRANTY DO NOT APPLY TO PRODUCTS: (I) USED IN COMMERCIAL APPLICATIONS; (II) USED IN COMMON AREA APPLICATIONS; (III) USED FOR PURPOSES FOR WHICH THEY ARE NOT DESIGNED OR INTENDED; (IV) WHICH HAVE BEEN SUBJECTED TO ALTERATION, ABUSE, MISUSE, NEGLIGENCE OR ACCIDENT; (V) WHICH HAVE BEEN IMPROPERLY STORED, INSTALLED, MAINTAINED OR OPERATED; (VI) WHICH HAVE BEEN USED IN VIOLATION OF WRITTEN INSTRUCTIONS PROVIDED BY EMTEK; (VII) WHICH HAVE BEEN SUBJECTED TO IMPROPER TEMPERATURE, HUMIDITY OR OTHER ENVIRONMENTAL CONDITIONS; OR (VIII) WHICH, BASED ON EMTEK'S EXAMINATION, DO NOT DISCLOSE TO EMTEK'S SATISFACTION NON-CONFORMANCE TO THE WARRANTY. Additionally, this warranty DOES NOT COVER scratches, abrasions, or deterioration due to the use of paints, solvents or other chemicals.

Finish Warranty: Polished Brass-Lifetime and Polished Nickel-Lifetime finishes carry a lifetime limited finish warranty. There is no finish warranty on Deep Burgundy, Flat Black Patina, Medium Bronze Patina, Polished White Bronze, Rust, Silver Patina, Tumbled White Bronze, and Unlacquered Brass finishes. All other finishes carry a five-year finish warranty.

Emtek SELECT Lever and Knob(s) with Marble, Terrazzo, and Walnut handles feature a living finish that will age gracefully and evolve over time, enhancing the character of your space. Due to this unique characteristic, no finish warranty is offered on these products. All SELECT lever and knobs featuring Marble, Terrazzo and Walnut are intended for indoor use.

Warranty claims: Please contact the retailer from whom the defective product was purchased. If assistance is needed, please contact EMTEK Customer Service at:

EMTEK Products Group LLC

EMTEK_®

EMTEK Products Tel 800-356-2741 Fax 800-577-5771 emtek.com